GRAIN TRADE AUSTRALIA

GRAIN TRADE AUSTRALIA

Section 2 – BARLEY TRADING STANDARDS

2020/21 SEASON

TABLE OF CONTENTS

SECTIO		2
SECTIO		
SECTIO		
SECTIO	N 4 VARIETAL CLASSIFICATION	25
SECTIO	N 5 METHODS & PROCEDURES	28
F 1	Introduction	28
5.1	Sampling	
5.2	Moisture Assessment of Cereals – Fan Forced Oven Reference Method	
5.3		
5.4	Moisture Assessment of Cereals – Brabender Oven Reference Method	
5.5	Moisture Assessment of Cereals – NIR	
5.6	Protein Assessment of Cereals – Dumas Reference Method	
5.7	Protein Assessment of Cereals – NIR	
5.8	Test Weight Assessment - Schopper Chondrometer Reference Method	
5.9	Test Weight Assessment – Franklin Mark 11 Chondrometer Reference Method	
5.10	Test Weight Assessment – Kern 222 Chondrometer Reference Method	
5.11	Unmillable Material Assessment (Screenings) – Reference Method	
5.12	Retention – Reference Method	48
5.13	Falling Number – Reference Method	50
5.14	Rapid Visco Analyser – Reference Method	52
5.15	Germinative Energy – Reference Method	54
5.16	Germinative Capacity Rapid Staining Method – Reference Method	55
5.17	Defective Grains Assessment – Reference Method	
5.18	Contaminants Assessment – Reference Method	
5.19	Varietal Declaration Procedure	
5.20	Screen Slot Size Compliance Procedure	
SECTIO	N 6 REFERENCE MATERIALS	66
SECTIO	IN U REFERENCE WATERIALD	

SECTION 1 INTRODUCTION

General

Since 1999 Grain Trade Australia (previously NACMA) has on an annual basis reviewed, produced and published on behalf of to industry Barley Trading Standards (Standards) through its Standards Committee (Committee).

In order to provide a consistent message to both domestic industry and international buyers, GTA encourages input into development of these Standards. Additionally, we urge industry to use the Standards contained within this Manual as applicable when buying and trading Australian barley.

Considerations to the Standards

This section of the Manual relating to Barley has been produced following the annual review by GTA of Standards. There are various sections of this Manual relating to Standards and associated procedures and industry is encouraged to take account of all relevant sections when applying these Standards to barley bought and traded domestically or internationally.

The Grades referred to in this document are a combination of:

- Grades commonly introduced across the country on an annual basis and are generally the same in each State where barley is grown or traded
- Grades that may not be introduced every season or only introduced in a regional area. These grades may be created for various reasons including to meet the specific quality requirements of a customer, as a specific varietal segregation or to deal with specific quality issues with harvested grain in a localised area

Industry should note the list of Grades in this Manual is not exhaustive.

Variations to Standards

Whilst the information in this Manual is current at time of publication, you will need to monitor the GTA Member Updates, the GTA website (<u>www.graintrade.org.au</u>) and other applicable information to ensure that you are aware of the changes to the Standards and the impact on your own trading arrangements.

Varieties

Approved and recommended varieties to be grown and acceptable within each grade are listed within this document. The approval of each variety within a grade is determined by a group external to GTA.

Variety integrity and correct variety assessment is an integral part of the grain classification and Standards application process. GTA endorses the varietal classifications as listed in this Manual and encourages all industry to follow the approved varietal list as listed in this Manual where relevant.

Changes to varietal classifications may occur at any time during the season following the publication of this Manual. As these changes will not necessarily be included in this Manual industry should implement their own procedures for monitoring the varietal classification process.

Timing of Standards Development

The Standards outlined in this Manual are applicable for the entire season of 2020/21. Standards apply to grain assessed as per these Standards from 1 August 2020 to 31 July 2021.

SECTION 2 DEFINITIONS

The following Defect definitions are to be read in conjunction with the images displayed in the GTA Visual Recognition Standards Guide for Grain Commodity Sampling and Assessment located on the GTA website at <u>www.graintrade.org.au</u>. The images in that document display the minimum and/or maximum coverage and attributes of the Defective Grain types as defined in these Standards.

As Is

In terms of sample assessment, is the representative sample as taken from the load tendered for delivery without any interference to the sample. That is, there has been no cleaning or screening of the sample prior to analysis. The sample may also be referred to as a "dirty" sample.

Barley

Barley includes grains of the species Hordeum vulgare.

Barley1 and Barley2

Includes all varieties.

Refer to Varietal Classification in Section 4 for more information.

Barley Not of the Current Season

To be accepted into malt grades the load presented of approved malting varieties must be grown in the current season. Barley Not of the Current Season may be received into any Barley1 or Barley2 grade.

Broken

Refers to barley with a third or more of the kernel missing.

Cereals

In the context of these Standards, cereals refer to wheat, barley, oats, cereal rye, triticale, sorghum, maize and rice.

Cereal Smuts

Cereal Smuts include all smuts on all cereal grains. This includes but is not limited to:

Ball Smut

Are those infected by the spores of the fungus *Tilletia caries*. They have the appearance of pale, plump, slightly oversized grains. These grains are easily crushed between the fingers and contain a mass of black powder (spores) with a distinctive rotten egg smell. This may also be called Stinking Smut or Bunt.

Covered Smut

Covered smut is caused by various fungi of Ustilago spp.

Loose Smut

Loose smut is the result of the fungus *Ustilago tritici* developing in the barley heads during the growing phase. The tolerance applies to the weight of all pieces of loose smut material (except kernels) in the half litre sample.

A nil tolerance applies to all smuts in kernels.

Chemicals not Approved for Barley

Refers to the following:

- Chemicals used on the growing crop in the State or Territory where the barley was grown in contravention of the label
- Chemicals used on stored barley in contravention of the label
- Chemicals not registered for use on barley
- Barley containing any artificial colouring, pickling compounds or marker dyes commonly used during crop spraying operations that have stained the barley
- Barley treated with or contaminated by Carbaryl, Organochloride chemicals, or diatomaceous earth
- Chemical residues in excess of Australian Commonwealth, State or Territory legal limits (see Maximum Residue Limit and National Residue Survey)

For further information on this topic, refer to the document "Australian Grains Industry Post Harvest Chemical Usage Recommendations and Outturn Tolerances 2020/21" - see GTA website <u>http://www.graintrade.org.au/nwpgp</u>.

Cleaved

Cleaved barley refers to any damage to the grain exposing the white endosperm. It includes but is not limited to:

- A split along the crease or a split down the back, front or side of the grain exposing the white endosperm.
- Grains that are swollen but smaller in size than normal, are sometimes fused in groups of 2 or 3 and are split to reveal the inner endosperm (sometimes identified as hormonal damage).

Any visible cleaving is considered defective.

This definition is to be read in conjunction with the photo in the Visual Recognition Standards Guide which depicts the minimum affected standard for a grain to be classified as Cleaved.

Coloured Aleurone Layer

Refers to barley grains which have a coloured aleurone layer in the kernel. The colour is generally blue or black. It includes any blue or black colour to any degree that is obvious under the bran layer. Also includes black hulled varieties.

Contaminants

Contaminants are defined individually in these Standards and consist of the following:

- Barley Not of the Current Season
- Cereal Ergot
- Cereal Smut
- Chemicals not Approved for Barley
- Chemicals in excess of the MRL
- Earth
- Foreign Grain (Wheat, Cereal Rye, Triticale, Cultivated Oats, Rice)
- Foreign Material
- Foreign Seeds
- Insects Large
- Insects Small
- Loose Smut
- Objectionable Material
- Pickling Compounds or Artificial Colouring
- Ryegrass Ergot
- Sand
- Six row barley

- Snails
- Stones
- Stored Grain Insects and Pea Weevil Live
- Variation a (Wild Oats / Wild Radish Pods)
- Variation b (Coloured Aleurone Layer blue/black)
- Varietal Purity

Dark Tipped

Grains exhibit a distinct brown to black discolouration. This mainly occurs at the germ end of the grain however in severe cases it may progress to other parts of the grain. Dark tipping equal to or greater than 1 mm is classified as defective grain.

Discolouration originating at the awn end is not Dark Tipped, refer to Severely Damaged.

This definition is to be read in conjunction with the photo in the Visual Recognition Standards Guide which depicts the minimum affected standard for a grain to be classified as Dark Tipped.

Defective Grains

Defective grains refer to barley that has been damaged to some degree, as outlined in these Standards. They include the following:

- Broken
- Cleaved
- Dark Tipped
- Distorted
- Dry Green or Sappy
- Field Fungi
- Insect Damaged
- Pink Fungal Staining
- Severely Damaged
- Shot
- Skinnings
- Sprouted

An individual kernel may only have one defect, being the defect type with the tightest tolerance in the standard.

Distorted

Grain is collapsed on the dorsal side. Grain may also appear orange in colour.

This definition is to be read in conjunction with the photo in the Visual Recognition Standards Guide which depicts the minimum affected standard for a grain to be classified as Distorted.

Dry Basis

Barley protein is measured as a percentage by weight on a Dry Moisture basis i.e. 0% moisture.

Dry Green or Sappy

Dry Green grains are those whose surface is distinctively green. Dry Green grains are usually dry and hard.

Sappy grains are generally soft when pressed. They may or may not be green. Any level of sappiness is classified as defective.

This definition is to be read in conjunction with the photo in the Visual Recognition Standards Guide which depicts the minimum affected standard for a grain to be classified as Dry Green or Sappy.

Earth

Earth is defined as a clod of dirt, being 5mm or less in diameter.

Ergot

Ergot is a purplish black fungal body, which contaminates cereal and ryegrass kernels when they are infected by the fungus *Claviceps purpurea*.

Cereal Ergot

Cereal ergot is *Claviceps purpurea* infection of any cereal kernels. A nil tolerance applies to any whole or pieces of affected kernels found in the sample.

Ryegrass Ergot

Ryegrass ergot is *Claviceps purpurea* infection of ryegrass kernels. Tolerances are defined in terms of overall length in cm when pieces found in the sample are aligned end on end.

Falling Number

Falling Number is a grain quality test which measures the degree of weather damage in barley and is based on the unique ability of alpha amylase (an enzyme released during seed germination) to liquefy a starch gel. Strength of the enzyme is measured by Falling Number defined as the time in seconds required to stir plus the time it takes to allow the stirrer to fall a measured distance through a hot aqueous flour or meal gel undergoing liquefaction.

The Falling Number test is an alternative to visual assessment of Sprouted or Shot grains. Where Sprouted or Shot grain is detected, it is recommended that load by load testing using the Falling Number unit occur.

The Falling Number test may be conducted at any time, even if no visual Sprouted or shot grain is evident. Where conducted, the Falling Number test always overrides the visual grain assessment.

Note that the Rapid Visco Analyser (RVA) test is an alternative to the Falling Number test.

Both the Falling Number and RVA results over-ride the visual assessment of Shot and/or Sprouted.

Feed Grade

The Feed grade no longer exists. Refer to Barley1 and Barley2.

Field Fungi

Field Fungi refers to individual kernels:

- Where the seed coat has the appearance of black spotting occurring anywhere on the grain. Coverage greater than approximately 10% of the grain surface is considered defective. Grains that show approximately 10% or less of fungal growth are to be classified as sound.
- With a grey surface discolouration of the kernel.

This definition is to be read in conjunction with the photo in the Visual Recognition Standards Guide which depicts the minimum affected standard for a grain to be classified as Field Fungi.

Food Grade

The Food Grade is a grade of barley as defined within these Standards. The Food Grade is applicable to the barley variety Hindmarsh only. Hindmarsh will only be classified into the Food grade if it meets all Malt Grade specifications.

Foreign Grain

Foreign Grain refers to wheat, cereal rye, triticale, cultivated oats and rice grains only, for which a separate tolerance applies. Other cereal grains, pulses and oilseeds are considered as Foreign Seeds.

Foreign Material

Any Foreign Material that is not already categorised specifically in other definitions within this Standard.

Foreign Seeds

Foreign Seeds are defined as seeds of any plant, other than the species of crop being tendered for delivery. Foreign Seeds are classified into two broad groups; those with specific tolerances listed in the Standards, and those without. The latter are termed "Small Foreign Seeds".

Seeds with specific tolerances have been categorised into several groups. These are:

Type 1

Colocynth (Citrullus colocynthis) Poppy (Field) (Papaver rhoeas) Poppy (Horned) (Glaucium flavum) Jute (Corchorus olitorius) Long Head Poppy (Papaver dubium) Mexican Poppy (Argemone mexicana) New Zealand Spinach (Tetragonia tetragonoides) Parthenium Weed (Parthenium hysterophorus)* Saffron Thistle (Carthamus lanatus) Wild Poppy (Papaver hybridum)

* QLD only. A NIL tolerance applies in NSW/VIC/SA

Type 2

Barley with Coloured Aleurone Layer (blue / black) (Malt grades only) Castor Oil Plant (*Ricinus communis*) Coriander (*Coriandrum sativum*) Crow Garlic/Wild Garlic (*Allium vineale*) Darling Pea (*Swainsona spp*) Opium Poppy (*Papaver somniferum*) Peanut seeds and pods (*Arachis hypogaea*) Ragweed (*Ambrosia spp*) Rattlepods (*Crotalaria spp*) St. Johns Wort (*Hypericum perforatum*) Starburr (*Acanthospermum hispidum*)

Туре за

Bathurst Burr (Xanthium spinosum) Bellvine (Ipomoea plebeia) Branched Broomrape (Orobanche ramosa) Bulls Head / Caltrop / Cats Head (Tribulus terrestris) Cape Tulip (Homeria spp) Cottonseed (Gossypium spp) Dodder (Cuscuta spp) Noogoora Burr (Xanthium pungens) Thornapple (Datura spp)

Type 3b

Vetch (Commercial) (Vicia spp) Vetch (Tare) (Vicia sativa)

Type 3c

Heliotrope (Blue) (*Heliotropium amplexicaule*) Heliotrope (Common) (*Heliotropium europaeum*)

Note included in this Type are tolerances for seeds or pods

Type 3d

Double Gees / Spiny Emex / Three Cornered Jack (Emex australis)

Type 4

Bindweed (Field) (Convolvulus arvensis) Cut-leaf mignonette seeds (Reseda lutea) Darnel (Drake Seed) (Lolium temulentum) Hexham Scent/King Island Melilot (Melilotus indicus) acceptable only if free from taint odour Hoary Cress (Cardaria draba) Mintweed (Salvia reflexa) Nightshades (Solanum spp) Paddy Melon (Cucumis myriocarpus) Skeleton Weed (Chondrilla juncea)* Variegated Thistle (Silybum marianum)

Note: Skeleton Weed Flowers (Seed Heads) are included in Foreign Material. Any Cutleaf Mignonette Pods are to be broken open and the seeds counted

Type 5

Knapweed (Creeping/Russian) (Acroptilon repens) Paterson's Curse / Salvation Jane (Echium plantagineum) Sesbania Pea (Sesbania cannabina)

Type 6

Colombus Grass (Sorghum almum) Johnson Grass (Sorghum halepense)

Туре 7а

Adzuki Beans (Vigna angularis) Broad Bean (Vicia faba) Chickpeas (Cicer arietinum) Clover pods (Tribolium spp) Corn (Maize)(Zea mays) Cowpea (Vigna unguiculata) Faba Beans (Vicia faba) Lentils (Lens culinaris) Lupin (Lupinus spp) Medic Pods (*Medicago spp*) Peas (Field) (Pisum sativum) Safflower (Carthamus tinctorius) Soybean (*Glycine max*) Sunflower (Helianthus annuus) And any other seeds or pods greater than 5mm in diameter. Includes all Onion Weed pods regardless of size.

Type 7b

6 row barley Bindweed (Australian) (Convolvulus erubescens) Bindweed (Black) (Polygonum convolvulus) Brome Grass (Bromus spp) Carrot Weed (Daucus carota) Muskweed (Myagrum perfoliatum) Onion weed (Asphodelus fistulosis) Phalaris glumes (Phalaris spp) Poverty weed (Calocephalus sonderi) Ryegrass on stalk (Lolium spp) Sheep weed (Chondrilla juncea) Sorghum (Grain) (Sorghum bicolor) Three horn bedstraw (Galium tricornutum) Turnip Weed Pods (Rapistrum rugosum) – regardless of size

Type 7b includes any other Foreign Seeds not specified in Types 1 - 7a, in Foreign Grain, in Variation (a or b), in Small Foreign Seeds or listed elsewhere within these Standards.

Other Categories

Other Foreign Seed categories exist, being:

Wheat, Cereal Rye, Triticale, Cultivated Oats, Rice (referred to as Foreign Grain) Wild/Black Oats* and Wild Radish Pods (referred to as Variation a) Barley with Coloured Aleurone Layer (blue / black) (referred to as Variation b)

* Individual seeds to be counted if present in a cluster.

All Foreign Seed Pods not listed above such as those that are 5mm or less in diameter are included as Foreign Material, whether whole pods or part thereof.

Germinative Capacity

This is a measure of the barley grains capability to germinate. It is usually measured in the laboratory to assess germination of potential late malt deliveries. Germinative Capacity is also referred to as viability.

The methods used are based on the following IOB (Institute of Brewing) Methods (January 2007):

- 1.5 Germinative Capacity of Barley: Hydrogen Peroxide and Peeling Technique (RM, EM)
- 1.6 Germinative Capacity of Barley: Rapid Staining Method (EM)

Germinative Energy

Germinative Energy measures the germination of barley grains within a 72 hour period using a method of analysis based on the following IOB method (January 2007):

• 1.7 Germinative Energy of Barley (BRF Method) (EM)

Grade

Grade refers to the classification given to the barley load following sampling and full assessment according to these Standards. The Grade may be determined as a two stage process under specific conditions such as early or late deliveries, being:

- Initially at the delivery point
- Following further analysis of the retained sample in the laboratory

For barley there are three grade types:

- Malt Grade
- Food Grade
- Barley1 and Barley2 Grades

GTA © Effective date: 1 August 2020

A malt variety will only be classified into a Malt grade if it meets all specifications for that particular Malt Grade.

Hit and Miss

In relation to screen slots, refers to the sequence of slots on the screen when viewing along a row facing the direction of the slots. That is, the screen in made of a series of slots and "no slots" in sequence equidistant.

Insect Damaged

Any visible insect damage penetrating through to the white endosperm is to be classified as defective.

This definition is to be read in conjunction with the photo in the Visual Recognition Standards Guide which depicts the minimum affected standard for a grain to be classified as Insect Damaged.

Insects – Large and Small

These are insect contaminants of grain that do not cause damage to stored grains. There are separate tolerances for Large and Small Insects. They include but are not restricted to:

Large Insects	Small Insects
Desiantha Weevil (Desiantha spp)	Aphids
Grasshoppers, Locusts	Minute Mould Beetle (Corticaria spp)
Ladybirds	Mites (Acarina spp.)
Pea Weevil (Bruchus pisorum) (dead only)	Stored Grain Insects (dead only)
Sitona Weevil (Sitona spp)	
Wood Bugs	

Tolerances apply to either Live or Dead whole Insects. Note for Live Pea Weevil and Live Stored Grain Insects, a nil tolerance applies – refer to Stored Grain Insects.

For all Insects pieces are included in Foreign Material.

Load

A load is a bulk unit tendered for delivery.

Loose Smut

Refer to Cereal Smut for definition.

Malt Grade

Malt Grade is a grade of barley as defined within these Standards. Malt grade barley is highly desired for the malting process which involves a controlled process where barley has been allowed to sprout for use chiefly in brewing and distilling.

Maximum Residue Limits

Maximum Residue Limits (MRLs) are the maximum amount of a chemical residue or its metabolite that is legally permitted on or in an agricultural commodity. The Australian Pesticides and Veterinary Medicines Authority (APVMA) sets MRLs. These MRLs are set at levels which are not likely to be exceeded if the agricultural or veterinary chemicals are used in accordance with approved label instructions and can be found on the ComLaw website at the following address https://www.legislation.gov.au/Series/F2019L01105

Australian MRLs may differ significantly from those prescribed by foreign countries and the International Codex Alimentarius Commission. Consequently grain exporters must be aware of MRLs of importing countries and which countries accept Codex MRLs. Foreign country MRLs may

be accessed directly from foreign government websites. Industry should always confirm the accuracy of these MRL listings through their own means.

Moisture

This is the amount of water present in the sample as determined by the appropriate analytical method.

N/A

In these Standards means not applicable. That is, no minimum or maximum tolerance exists. The quality parameter may exist at unlimited levels in the sample.

National Residue Survey

The National Residue survey (NRS) gathers information and supplies chemical residue results on domestic and export grain commodities. The NRS results show Australian grain is of a high quality with respect to residues and contaminants. All grain exporters, container packers, bulk export terminal operators, Bulk Handling Companies and processors are encouraged to actively participate in the NRS grains residue monitoring program. Contravention of an overseas MRL may cause the rejection of cargoes resulting in severe financial cost being incurred and potentially jeopardising Australian grain into that market. Information about the NRS is located at: http://www.agriculture.gov.au/ag-farm-food/food/nrs.

Nil

Nil in these Standards means a level of zero in a half litre sample representative of the entire load (or parcel of grain being assessed) and/or not detected in the load or in/on the delivery vessel at any stage of the receival process.

Objectionable Material

Objectionable Material refers to objectionable foreign matter that may or may not be otherwise stated in these Standards which has the ability to degrade the hygiene of barley, become a food safety issue of concern or has a commercially unacceptable odour. This includes but is not limited to the following:

Animal Material

This refers to meat meal, bone meal, poultry offal, meal or any other animal proteins. Animal Material also includes carcasses of dead animals such as rats and mice.

Odour

A commercially unacceptable odour is defined as a sour or musty or other objectionable odour emanating from the barley which is not natural or normally associated with barley. Odour may be caused by various means which may or may not be physically discernible in the sample being assessed.

Stick / Stubble

A Stick / Stubble is defined as ligneous material or crop stubble with dimensions of greater than 3cm in length and/or 1cm in diameter. Smaller material is classified as Screenings or Foreign Material.

Tainting Agent

A Tainting agent is any contaminant that imparts a smell or taint to barley. It includes but is not limited to plant parts and seeds of *Eucalyptus spp*.

Water

The addition of water to grain prior to delivery is a prohibited practice.

Other

This refers to any other commercially unacceptable contaminant such as animal excreta, glass, concrete, fertiliser, metal, stones or other contaminants greater than the tolerance or specifications as allowed in the Standards.

Pea Weevil

Pea Weevil refers to all life stages of the species Bruchus pisorum.

Note that a separate tolerance applies to Live and Dead Pea Weevils.

Live

• A nil tolerance applies to all live Pea Weevils

Dead

- Dead Pea Weevil are included in the definition for Insects Large
- Pieces of Pea Weevils are classified as Foreign Material

As Pea Weevils are commonly found inside field pea seeds, it is recommended that a number of field peas present in a load of grain should be broken and assessed for the presence of this insect.

Pickling Compounds or Artificial Colouring

Grains contaminated in this way may be identified by an unnatural surface colour and/or a colour that rubs off. Any grains that are artificially coloured regardless of intensity, coverage or colour are defective.

Pink Fungal Staining

These are otherwise healthy grains which show an orange, pink to red discolouration found anywhere on the surface.

This definition is to be read in conjunction with the photo in the Visual Recognition Standards Guide which depicts the minimum affected standard for a grain to be classified as Pink Fungal Staining.

Protein

Proteins (amino acids arranged in a linear chain) form a large component part of grains. These structures are responsible for the quality expressions in end use products made from barley.

Rapid Visco Analyser (RVA)

RVA is a grain quality test which measures the degree of pre harvest germination of malting barley and is based on the ability of the enzymes alpha amylase and (1,3 and 1,4) beta glucanase to be able to liquefy a starch gel. The strength of enzyme activity and therefore the degree of germination is measured by the RVA as defined by the force required to stir an aqueous barley meal mixture over a defined time period.

The result of the RVA is a Stirring Number. The RVA is an alternative to the Falling Number test.

Both the RVA and Falling Number results over-ride the visual assessment of Shot and/or Sprouted.

Retention

Retention is the material retained above the 2.50mm screen after a sample of barley grain is subjected to the screening process.

Sand

A grain of sand is defined as a particle of unconsolidated (loose), rounded to angular rock fragment or mineral grain larger than 0.06mm that falls below the 2.2mm screen during the screening process. Smaller material is classified under Foreign Material. Material that is retained above the 2.2mm screen (includes material retained above the 2.5mm screen) is classified as Earth or Stones.

Screenings

See "Unmillable Material below the Screen".

Severely Damaged

Burnt / Heat Damaged

Heat Damaged or Burnt refers to those kernels that have become discoloured. Affected grains appear dark brown, or in severe cases, blackened. May also appear discoloured under the husk on the kernel.

Mould

Affected grains appear discoloured and visibly affected by mould.

Diseased / Other Serious Visual Defects

Refers to those kernels that have become discoloured and / or have a serious visual defect that is not otherwise listed in these Standards. Affected grains may have a range of visual appearances. Includes grains affected by Fusarium.

Does not include Field Fungi affected grains, refer to Field Fungi.

Tolerances apply to only those grains that remain above the 2.2mm screen after a sample of grain is subjected to the screening process. Grains falling below the 2.2mm screen are to be assessed as Screenings.

This definition is to be read in conjunction with the photo in the Visual Recognition Standards Guide which depicts the minimum affected standard for a grain to be classified as Severely Damaged.

Shot

Barley grains exhibiting the following outward signs of having commenced germination are classified as Shot:

- Opening of the grain at the germ end; and/or
- The husk has 'tramlines' on both sides where the husk has begun to lift on each side on the back of the grain at the germ end.

The Falling Number or Rapid Visco Analyser result always over-rides the visual assessment of Shot.

This definition is to be read in conjunction with the photo in the Visual Recognition Standards Guide which depicts the minimum affected standard for a grain to be classified as Shot.

Six Row

Refers to barley varieties with six kernel rows in the head. It is generally recognised that two-row barley is best suited for malting and six-row barley is only suitable for Barley1 and Barley2 grade purposes. Note that tolerances exist for six-row barley in the Standards for Barley1 and Barley2.

Skinnings

Skinnings is defined as damage to the protective husk of the barley.

Each grain exhibiting one of more of the following characteristics is assessed as a Skinned grain:

- Skinnings A third or more of the total surface area of the husk is missing.
- Germ Exposed The husk is removed from the germ end of the grain or has been damaged other than Shot or Sprouted or the germ itself has been removed.

Kernels may or may not be dark under the husk.

This definition is to be read in conjunction with the photo in the Visual Recognition Standards Guide which depicts the minimum affected standard for a grain to be classified as Skinnings.

Small Foreign Seeds

These are all small foreign seeds in the unmillable material fraction which have fallen below the 2.2mm screen during the screening process, except those specifically mentioned in the Foreign Seeds definition. A list of the more common Small Foreign Seeds is below. Note that not all Small Foreign Seeds may be listed.

Common Name	Scientific Name
Amsinckia	Amsinckia spp
Australian Phalaris	Phalaris aquatica
Ball Clover	Trifolium glomeratum
Bladder Soapwort	Vaccaria hispanica
Broomrape (clover/common)	Orobanche minor
Burrweed (Yellow)	Amsinckia spp
Canary Grass (Australian)	Phalaris aquatica
Canary Grass (Lesser)	Phalaris minor
Canary Grass (Wild)	Phalaris canariensis
Canola	Brassica rapa
Celery (Slender)	Apium leptophyllum
Charlock	Sinapis arvensis
Clover (Ball)	Trifolium glomeratum
Clover Broomrape (common)	Orobanche minor
Cockspur (Maltese)	Centaurea melitensis
Dock	Rumex spp
Evening Primrose	Oenethera stricta
Fat Hen	Chenopodium album
Fescue	Festuca spp
Hares Ear	Conringia orientalis
Hedge Mustard	Sisymbrium officinale
Horehound	Marrubium vulgare
Juncea Canola	Brassica juncea
Knotweed	Polygonum aviculare
Lesser Canary Grass	Phalaris minor
Lettuce	Lactuca spp
Lucerne	Medicago sativa
Maltese Cockspur	Centaurea melitensis
Medics	Medicago spp
Milk Thistle (Seeds)	Sonchus oleraceus
Mustard (Wild)	Sisymbrium spp
Mustard (Indian Hedge)	Sisymbrium orientale
Paradoxa Grass (Seeds)	Phalaris paradoxa

Common Name	Scientific Name
Peppercress	Lepidium spp
Phalaris (Australian) (Seeds)	Phalaris aquatica
Radish (Wild) (Seeds)	Raphanus raphanistrum
Rapeseed	Brassica rapa
Ryegrass	Lolium spp
Sage (Wild)	Salvia verbenaca
Saltbush	Atriplex spp
Slender Celery	Apium leptophyllum
Sorrel	Rumex acetosella
Sowthistle	Sonchus spp
Thistle Milk (Seeds)	Sonchus oleraceus
Turnip (Mediterranean)	Brassica tournefortii
Turnip (Wild)	Brassica rapa
Urochloa Grass	Urochloa panicoides
Verbena	Verbena spp
Wild Canary Grass	Phalaris canariensis
Wild Radish (Seeds)	Raphanus raphanistrum
Wild Sage	Salvia verbenace
Wild Turnip	Brassica rapa
Wireweed	Polygonum aviculare
Yellow Burrweed	Amsinckia spp

Smuts

See Cereal Smut. Refers to all smut types of all cereals. Includes Ball and Covered smut.

Snails

This refers to whole or substantially whole (more than half) Snail shells and bodies, irrespective of the size of the snail species. These include but are not limited to:

- Common White Snail (*Cernuella virgata*)
- White Italian Snail (*Theba pisana*)
- Pointed Snail (Cochlicella actua)
- Small Pointed Snail (Cochlicella abarbara)
- Any other snail

Smaller pieces of snail shell or bodies (less than half) are included as Foreign Material.

Sprouted

Sprouted grains are those with any visible evidence of the shoot or root system beginning to emerge from the germ.

Note that the Falling Number or RVA result always over-rides the visual assessment of Sprouted.

This definition is to be read in conjunction with the photo in the Visual Recognition Standards Guide which depicts the minimum affected standard for a grain to be classified as Sprouted.

Standards

Standards means all the test parameters listed in this Manual. Loads presented for delivery or samples to be assessed under these Standards must be analysed for all the parameters listed in the Standards, unless otherwise specified in individual Storage and Handling Agreements.

Stone

A Stone or gravel is defined as a lump or mass of hard consolidated mineral matter that is retained above the 2.2mm screen (includes material retained above the 2.5mm screen) during the screening process. Material falling through the 2.2mm screen is defined as Sand.

Note a maximum weight of 4.0g applies to the total weight of all Stones per 2.5L retained above the 2.2mm and 2.5mm screen.

Stored Grain Insects

These are insects which cause damage to stored grain. The tolerance applies to all life stages of the insect. These include:

Common Name	Scientific Name
Bean Weevil	Acanthoscelides obtectus
Flour mite	Acarus siro
Murky meal caterpillar	Aglossa caprealis
Foreign grain beetle	Ahasverus advena
Lesser mealworm	Alphitobius diaperinus
Pea and bean beetle – Southern cowpea	Callosobruchus chinensis
weevil	
Pea and Bean Weevil – Cowpea weevil	Callosobruchus maculatus
Cowpea weevil	Callosobruchus phaseoli
Dried fruit beetle	Carpophilus dimidiatus
Dried fruit beetle	Carpophilus hemipterus
Dried fruit beetle	Carpophilus ligneus
Dried fruit beetle	Carpophilus obsoletus
Rice Moth	Corcyra cephalonica
Flat Grain Beetle	Cryptolestes spp
White-shouldered house moth	Endrosis sarcitrella
Tropical Warehouse Moth	Ephestia cautella
Cacao moth/warehouse moth	Ephestia elutella
Mediterranean flour moth	Ephestia kuehniella
Broad-horned flour beetle	Gnatocerus cornutus
Tobacco beetle/cigarette beetle	Lasioderma serricorne
Long-headed flour beetle	Latheticus oryzae
Spider beetle black	Mezium affine
Spider beetle	Mezium americanum
Mottled grain moth	Nemapogon granella
Merchant grain beetle	Oryzaephilus mercator
Saw Tooth Grain Beetle	Oryzaephilus surinamensis
Small-eyed flour beetle	Palorus ratzeburgi
Depressed flour beetle	Palorus subdepressus
Indian Meal Moth	Plodia interpunctella
Psocids/Book lice	Psocoptera spp
White-marked spider beetle	Ptinus fur
Australian spider beetle	Ptinus tectus
Meal moth	Pyralis farinalis
Lesser Grain Borer	Rhyzopertha dominica
Granary Weevil	Sitophilus granarius
Rice Weevil	Sitophilus oryzae
Maize Weevil	Sitophilus zeamais
Angoumois Grain Moth	Sitrotroga cerealella
Yellow mealworm	Tenebrio molitor
Dark mealworm	Tenebrio obscurus

Common Name	Scientific Name
Cadelle	Tenebroides mauritanicus
Rust-red Flour Beetle	Tribolium castaneum
Confused Flour Beetle	Tribolium confusum
Warehouse Beetle	Trogoderma variable
Hairy fungus beetle	Typhaea stercorea

Note that a separate tolerance exists for live and dead Stored Grain Insects:

Live

• A nil tolerance applies to all live Stored Grain Insects

Dead

- Dead Stored Grain Insects are included in the definition for Insects Small
- Pieces of Stored Grain Insects are classified as Foreign Material

Temperature - Maximum

The maximum temperature of grain tendered for delivery when sourced direct from a grain dryer is 35°C for all Grades.

Test Weight

Test Weight is a measure of the density of grain.

Unmillable Material below the Screen (Screenings)

This is the total material passing through a 2.20mm screen after a sample of grain is subjected to the screening process. It includes Small Foreign Seeds.

Variation a

This refers to specific foreign seeds, being Wild/Black Oats and Wild Radish Pods.

Variation b

This refers to Barley with Coloured Aleurone Layer (blue/black).

Variety

This is the next lowest level taxonomic rank of a plant below that of the term "species". Barley varieties fall into three distinct grades, being Malt, Food or Barley1/Barley2.

Varietal Master List

This list designates whether the barley variety's highest classification can be a Malt grade, Food grade or a Barley1/Barley2 grade. The variety's grade is not dependent on its geographical growing region. The barley classifications are generally based on the following grades:

Malt 1 Grade	Malt 2 Grade	Malt 3 Grade
Food Grade	Barley1 Grade	Barley2 Grade

Varietal Purity

It is recognised that a load may not be 100% of a specific variety and may be contaminated by the presence of another variety of barley.

Malting Barley is extremely sensitive to varietal admixtures. Different malting varieties cannot be binned together:

- All Malt grades are variety specific grades with a minimum varietal purity of 95%
- There are no varietal purity limits for Barley1 or Barley2 grades

Specific limits apply to the presence of six row and blue / black aleurone varieties in barley grades.

Visual Recognition Standards Guide

The Visual Recognition Standards Guide (VRSG) for Barley contains a range of photographs and illustrations to supplement the barley Standards as outlined in this booklet. The most recent VRSG for barley was released in August 2020.

The Defective Grain definitions listed in this Standards Booklet are to be read in conjunction with the images displayed in the VRSG. The images in that document display the minimum and/or maximum coverage and attributes of the Defective Grain types as defined in these Standards.

SECTION 3 GRAIN QUALITY STANDARDS

The following tables represent the grades of barley as defined in this Manual.

To fully understand and accurately implement the barley Quality Standards, reference should be made to other relevant sections in this Barley Manual including:

- Definitions
- Varietal Master List
- Methods & Procedures
- Reference materials such as the Visual Recognition Standards Guide

Other sections of the GTA Standards Manual should also be perused for general guidance on activities associated with implementation of these Standards.

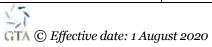
As stated previously, the following Standards are applicable at the time of publishing of this Manual. Variations and new Grades may exist and industry is encouraged to keep updated with changes via reviewing the GTA website and other relevant industry information sources.

Commodity: Barley Grade: MALT 1		Season: 2020/21 Standard Reference No.: CSG 20	
QUALITY PARAMETER	SPECIFICATION	COMMENT	
Varietal Purity Min (% by count)	95	All approved 2 row Malting varieties of the current season	
Moisture Max (%)	12.5		
Protein Min (%)	9.0	N X 6.25 @ 0% Moisture Basis	
Protein Max (%)	12.0		
Test Weight Min (kg/hl)	65.0	All matter remaining above a 2.50mm slotted screen – 40 s	hakes in the
Retention Min (% by weight)	70.0	direction of the slots	
Screenings Max (% by weight)	7.0	All matter passing through a 2.20mm slotted screen – 40 sh direction of the slots	lakes in the
Germinative Energy Min (%)	95	IOB 4ml Germinative Energy test	
Germinative Capacity Min (%) Rapid Visco Analyser Min (units)	98 130	IOB Germinative Capacity test (stain) RVA units	
Falling Number Min (sec)	300	Falling Number result	
Defective Grains Max - (% by count, 100 grain sa	ample, unless otherwis		
Shot	Nil	Cleaved	1
Sprouted	Nil	Broken (% wt 100 gram sample)	2.0
Dark Tipped	10	Distorted	5
Field Fungi	5	Dry Green or Sappy Severely Damaged (count per half litre, grain remaining	1
Skinnings	15	above the screen)	1
Insect Damaged (count per half litre)	10	Pink Fungal Staining (count per half litre)	1
Foreign Seed Contaminants Max - (count of se			
Foreign Grain Variation a	85 25	Wheat, Cereal Rye, Triticale, Cultivated Oats, Rice Wild Oats, Wild Radish Pods	
Variation a	25 Nil	Barley with Coloured Aleurone Layer (blue / black)	
Vanadori D		Colocynth, Jute, Long Head Poppy, Mexican Poppy, Field F	Poppy, Horned
Type 1 (individual seeds)	8	Poppy, Wild Poppy, New Zealand Spinach, Parthenium We Saffron Thistle	
		Castor Oil Plant, Coriander, Crow Garlic/ Wild Garlic, Darlin	g Pea. Opium
Type 2	Nil	Poppy, Parthenium Weed (NSW/VIC/SA), Peanut seeds and pods, Ragweed, Rattlepods, Starburr, St. John's Wort	
Туре За	2	Bathurst Burr, Bellvine, Branched Broomrape, Bulls Head/Caltrop/Cats Head, Cape Tulip, Cottonseed, Dodder, Noogoora Burr, Thornapple	
Type 3b	4	Vetch (Tare), Vetch (Commercial)	
Туре Зс	4 seeds / 1 pod	Heliotrope (Blue), Heliotrope (Common)	
Type 3d	1	Double Gees/Spiny Emex/Three Cornered Jack	
Type 4	20	Bindweed (Field), Cutleaf Mignonette seeds, Darnel (Drake Seed), Hexham Scent/Meliot (only acceptable if no tainting odour is present), Hoary Cress,	
Туре 5	40	Mintweed, Nightshades, Paddy Melon, Skeleton Weed, Variegated Thistle Knapweed (Creeping/Russian), Sesbania Pea, Patterson's Curse/ Salvation	
Type 6	Nil	Jane Columbus Grass Johnson Grass	
Туре б		Columbus Grass, Johnson Grass Adzuki Beans, Broad Beans, Chickpeas, Clover, Corn (Maize), Cowpea, Faba Beans, Lentils, Lupins, Peas (Field), Medic Pods, Safflower, Soybean,	
Туре 7а	1	Sunflower and any other seeds or pods greater than 5mm including broad bean. Includes Onion Weed Pods regard	in diameter
		6 row barley, Bindweed (Australian), Bindweed (Black), Bro	
		Weed, Musk Weed, Onion Weed, Phalaris Glumes, Poverty	Weed, Ryegrass
Туре 7b	50	on stalk, Sheep Weed, Sorghum Grain, Three Horn Bedstra	
		Pods and any other Foreign Seed not specified in Types 1- Variation (a or b) or in SFS	7(a), Foreign Grain,
Small Foreign Seeds (% by weight)	0.6	All Foreign Seeds not specified in Types 1-7(b), Foreign G b) that fall below the 2.20mm screen during the Screenings	
Other Contaminants Max - (count per half litre, t	unless otherwise stated		<u></u>
Foreign Material (% by weight)	1.0	Other than already specified	
Cereal Smut / Cereal Ergot (entire load)	Nil	Includes Ball and Covered Smut, any Cereal Ergot	
Loose Smut (weight in grams)	0.1	Weight of all pieces per half litre	
Ryegrass Ergot (length in cm)	0.5	Length of all pieces present aligned end on end	
Pickling Compounds or Artificial Colour (entire load)	Nil	Pickled grain or artificial colouring Residues of any chemical compound not approved for barle	ey, used in
Chemicals Not Approved for Barley (entire load)	Nil	contravention of the labelled instructions or chemicals in ex	
Stored Grain Insects & Pea Weevil – Live (entire load) Insects – Large, Live or Dead	Nil 3	All life stages Includes Rutherglen bugs, ladybirds, grasshoppers/locusts,	sitona weevils,
•		wood bugs & pea weevil (dead only)	
Insects – Small, Live or Dead Snails	10	Includes all species of aphid, mites & stored grain insects (Dead or alive	uead only)
Sand	50	Individual grains	
Earth	3	5mm max in diameter	
Stones (g per 2.5L)	4.0	Total weight of all Stones retained above the 2.2mm & 2.5n	
Objectionable Material (entire load)	Nil	Presence of meat meal, blood meal, fish meal, poultry offal meal or other animal proteins. Stick/Stubble (>3cm in length &/or 1cm in diameter), glass,	
		concrete, metal, animal excreta, animal carcasses, tainting commercially unacceptable contaminant, odour or taste	agents of any other

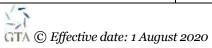
Commodity: Barley Grade: MALT 2		Season: 2020/21 Standard Reference No.: CSG 21		
QUALITY PARAMETER	SPECIFICATION	COMMENT		
Varietal Purity Min (% by count)	95	All approved 2 row Malting varieties of the current season		
Moisture Max (%)	12.5			
Protein Min (%)	9.0	N X 6.25 @ 0% Moisture Basis		
Protein Max (%)	12.0			
Test Weight Min (kg/hl)	65.0	All matter remaining above a 2.50mm slotted screen – 40 s	shakes in the	
Retention Min (% by weight)	62.0	All matter passing through a 2.20mm slotted screen – 40 s		
Screenings Max (% by weight) Germinative Energy Min (%)	10.0	direction of the slots	nakes in the	
Germinative Energy Min (%) Germinative Capacity Min (%)	95 98	IOB 4ml Germinative Energy test IOB Germinative Capacity (stain)		
Rapid Visco Analyser Min (units)	130	RVA units		
Falling Number Min (sec)	300	Falling Number result		
Defective Grains Max - (% by count, 100 grain sample,		,		
Shot	Nil	Cleaved	1	
Sprouted	Nil	Broken (% wt 100 gram sample)	2.0	
Dark Tipped	10	Distorted	5	
Field Fungi	5	Dry Green or Sappy Severely Damaged (count per half litre, grain remaining	1	
Skinnings	15	above the screen)	1	
Insect Damaged (count per half litre)	10	Pink Fungal Staining (count per half litre)	1	
Foreign Seed Contaminants Max - (count of se			·	
Foreign Grain	85	Wheat, Cereal Rye, Triticale, Cultivated Oats, Rice		
Variation a	25	Wild Oats, Wild Radish Pods		
Variation b	Nil	Barley with Coloured Aleurone Layer (blue / black)		
Type 1 (individual seeds)	8	Colocynth, Jute, Long Head Poppy, Mexican Poppy, Field Poppy, Horned Poppy, Wild Poppy, New Zealand Spinach, Parthenium Weed (QLD only), Saffron Thistle		
Туре 2	Nil	Castor Oil Plant, Coriander, Crow Garlic/ Wild Garlic, Darling Pea, Opium Poppy, Parthenium Weed (NSW/VIC/SA), Peanut seeds and pods, Ragweed, Rattlepods, Starburr, St. John's Wort		
Turna 2a	2	Bathurst Burr, Bellvine, Branched Broomrape, Bulls Head/	Caltrop/Cats Head,	
Туре За	Z	Cape Tulip, Cottonseed, Dodder, Noogoora Burr, Thornapple		
Туре Зb	4	Vetch (Tare), Vetch (Commercial)		
Туре 3с	4 seeds / 1 pod	Heliotrope (Blue), Heliotrope (Common)		
Type 3d	1	Double Gees/Spiny Emex/Three Cornered Jack		
Туре 4	20	Bindweed (Field), Cutleaf Mignonette seeds or pods, Darnel (Drake Seed), Hexham Scent/Meliot (only acceptable if no tainting odour is present), Hoary Cress, Mintweed, Nightshades, Paddy Melon, Skeleton Weed, Variegated Thistle		
Туре 5	40	Knapweed (Creeping/Russian), Sesbania Pea, Patterson's Curse/ Salvation Jane		
Туре 6	Nil	Columbus Grass, Johnson Grass		
Туре 7а	1	Adzuki Beans, Broad Beans, Chickpeas, Clover, Corn (Maize), Cowpea, Faba Beans, Lentils, Lupins, Peas (Field), Medic Pods, Safflower, Soybean, Sunflower and any other seeds or pods greater than 5mm in diameter including broad bean. Includes Onion Weed Pods regardless of size		
Туре 7b	50	6 row barley, Bindweed (Australian), Bindweed (Black), Brome Grass, Carrot Weed, Musk Weed, Onion Weed, Phalaris Glumes, Poverty Weed, Ryegrass on stalk, Sheep Weed, Sorghum Grain, Three Horn Bedstraw, Turnip Weed Pod and any other Foreign Seed not specified in Types 1-7(a), Foreign Grain, Variation (a or b) or in SFS		
Small Foreign Seeds (% by weight)	0.6	All Foreign Seeds not specified in Types 1-7(b), Foreign (b) that fall below the 2.20mm screen during the Screenings		
Other Contaminants Max - (count per half litre, u	unless otherwise stated	4)		
Foreign Material (% by weight)	1.0	Other than already specified		
Cereal Smut / Cereal Ergot (entire load)	Nil	Includes Ball and Covered Smut, any Cereal Ergot		
Loose Smut (weight in grams)	0.1	Weight of all pieces per half litre		
Ryegrass Ergot (length in cm)	0.5	Length of all pieces present aligned end on end		
Pickling Compounds or Artificial Colour (entire load)	Nil	Pickled grain or artificial colouring	and the set of the	
Chemicals Not Approved for Barley (entire load)	Nil	Residues of any chemical compound not approved for barl contravention of the labelled instructions or chemicals in ex		
Stored Grain Insects & Pea Weevil – Live (entire load)	Nil	All life stages	altana	
Insects – Large, Live or Dead	3	Includes Rutherglen bugs, ladybirds, grasshoppers/locusts wood bugs & pea weevil (dead only)	, sitona weevils,	
Insects – Small, Live or Dead	10	Includes all species of aphid, mites & stored grain insects (dead only)	
Snails	1	Dead or alive		
Sand	50	Individual grains		
Earth	3	5mm max in diameter		
Stones (g per 2.5L)	4.0	Total weight of all Stones retained above the 2.2mm & 2.5 Presence of meat meal, blood meal, fish meal, poultry offal me		
Objectionable Material (entire load)	Nil	Presence of meat meal, blood meal, fish meal, poultry offal me proteins. Stick/Stubble (>3cm in length &/or 1cm in diameter), metal, animal excreta, animal carcasses, tainting agents or any unacceptable contaminant, odour or taste	glass, concrete,	

GTA Barley Standards 2020/21

		GTA Barley Standards	2020/21
Commodity: Barley Grade: MALT 3		Season:2020/21Standard Reference No.:CSG 22	
QUALITY PARAMETER	SPECIFICATION	COMMENT	
Varietal Purity Min (% by count)	95	All approved 2 row Malting varieties of the current season	
Moisture Max (%)	12.5		
Protein Min (%)	9.0	N X 6.25 @ 0% Moisture Basis	
Protein Max (%) Test Weight Min (kg/hl)	12.8 65.0		
Retention Min (% by weight)	58.0	All matter remaining above a 2.50mm slotted screen – 40 s direction of the slots	shakes in the
Screenings Max (% by weight)	NA	All matter passing through a 2.20mm slotted screen – 40 s direction of the slots	hakes in the
Germinative Energy Min (%)	95	IOB 4ml Germinative Energy test	
Germinative Capacity Min (%)	98	IOB Germinative Capacity (stain)	
Rapid Visco Analyser Min (units)	130	RVA units	
Falling Number Min (sec)	300	Falling Number result	
Defective Grains Max - (% by count, 100 grain sa			-
Shot	Nil	Cleaved	1
Sprouted	Nil	Broken (% wt 100 gram sample)	2.0
Dark Tipped Field Fungi	<u>10</u> 5	Distorted Dry Green or Sappy	5
0		Severely Damaged (count per half litre, grain remaining	
Skinnings	15	above the screen)	1
Insect Damaged (count per half litre)	10	Pink Fungal Staining (count per half litre)	1
Foreign Seed Contaminants Max - (count of se			
Foreign Grain	85	Wheat, Cereal Rye, Triticale, Cultivated Oats, Rice	
Variation a	25	Wild Oats, Wild Radish Pods	
Variation b	Nil	Barley with Coloured Aleurone Layer (blue / black)	
Type 1 (individual seeds)	8	Colocynth, Jute, Long Head Poppy, Mexican Poppy, Field Poppy, Horned Poppy, Wild Poppy, New Zealand Spinach, Parthenium Weed (QLD only), Saffron Thistle	
Туре 2	Nil	Castor Oil Plant, Coriander, Crow Garlic/ Wild Garlic, Darling Pea, Opium Poppy, Parthenium Weed (NSW/VIC/SA), Peanut seeds and pods, Ragweed, Rattlepods, Starburr, St. John's Wort	
Туре За	2	Bathurst Burr, Bellvine, Branched Broomrape, Bulls Head/	
		Cape Tulip, Cottonseed, Dodder, Noogoora Burr, Thornapple	
Type 3b	4	Vetch (Tare), Vetch (Commercial)	
Type 3c Type 3d	4 seeds / 1 pod	Heliotrope (Blue), Heliotrope (Common) Double Gees/Spiny Emex/Three Cornered Jack	
Type 4	20	Bindweed (Field), Cutleaf Mignonette seeds or pods, Darnel (Drake Seed), Hexham Scent/Meliot (only acceptable if no tainting odour is present), Hoary Cress, Mintweed, Nightshades, Paddy Melon, Skeleton Weed, Variegated Thistle	
Туре 5	40	Knapweed (Creeping/Russian), Sesbania Pea, Patterson's Curse/ Salvation	
		Jane Calumbus Creas, Jahasan Creas	
Туре 6 Туре 7а	Nil 1	Columbus Grass, Johnson Grass Adzuki Beans, Broad Beans, Chickpeas, Clover, Corn (Maize), Cowpea, Faba Beans, Lentils, Lupins, Peas (Field), Medic Pods, Safflower, Soybean, Sunflower and any other seeds or pods greater than 5mm in diameter including broad bean. Includes Onion Weed Pods regardless of size	
Туре 7b	50	6 row barley, Bindweed (Australian), Bindweed (Black), Brome Grass, Carrot Weed, Musk Weed, Onion Weed, Phalaris Glumes, Poverty Weed, Ryegrass on stalk, Sheep Weed, Sorghum Grain, Three Horn Bedstraw, Turnip Weed Pod and any other Foreign Seed not specified in Types 1-7(a), Foreign Grain, Variation (a or b) or in SFS	
Small Foreign Seeds (% by weight)	0.6	All Foreign Seeds not specified in Types 1-7(b), Foreign (b) that fall below the 2.20mm screen during the Screenings	s process
Other Contaminants Max - (count per half litre, u			
Foreign Material (% by weight)	1.0	Other than already specified	
Cereal Smut / Cereal Ergot (entire load)	Nil	Includes Ball and Covered Smut, any Cereal Ergot	
Loose Smut (weight in grams)	0.1	Weight of all pieces per half litre	
Ryegrass Ergot (length in cm) Pickling Compounds or Artificial Colour (entire load)	0.5 Nil	Length of all pieces present aligned end on end Pickled grain or artificial colouring	
Chemicals Not Approved for Barley (entire load)	Nil	Residues of any chemical compound not approved for barl contravention of the labelled instructions or chemicals in ex-	
Stored Grain Insects & Pea Weevil – Live (entire load)	Nil	All life stages	
Insects – Large, Live or Dead	3	Includes Rutherglen bugs, ladybirds, grasshoppers/locusts wood bugs & pea weevil (dead only)	, sitona weevils,
Insects – Small, Live or Dead	10	Includes all species of aphid, mites & stored grain insects ((dead only)
Snails	1	Dead or alive	
Sand	50	Individual grains	
Earth	3	5mm max in diameter	
Stones (g per 2.5L) Objectionable Material (entire load)	4.0 Nil	Total weight of all Stones retained above the 2.2mm & 2.5 Presence of meat meal, blood meal, fish meal, poultry offal me proteins. Stick/Stubble (>3cm in length &/or 1cm in diameter), metal, animal excreta, animal carcasses, tainting agents or any	al or other animal glass, concrete,
	INII	metal, animal excreta, animal carcasses, tainting agents or any unacceptable contaminant, odour or taste	other commerciall



Protein Max (%) NA N X 6.25 ft 0% Moldure Basis Text Weight Min (kg/h) 62.5 All indue remaining down 2.50mm aloited screen - 40 shakes in the direction of the sides Screening Max (% by weight) NA All indue remaining down 2.50mm aloited screen - 40 shakes in the direction of the sides Screening Max (% by weight) NA All indue repairs prough 3.20mm aloited screen - 40 shakes in the direction of the sides Screening Max (% by weight) NA IOB and Germinative Energy test Screening Max (% by weight) NA IOB and Germinative Energy test Screening Max (% by weight) NA IOB and Germinative Energy test Screening Max (% by court. 100 gain sample) 6.0 Pioted Max Piotegoin NA Screening Max (% by weight) NA Distriction Screening Max Piotegoin NA Distriction Screening Max Piotegoin NA Distriction Screening Max Piotegoin NA Distriction Screening Max Screening Max Screening Max Screening Max Screening Max Screening Max Screening Max Screening Max <th></th> <th></th> <th>GTA Barley Standards 20</th> <th></th>			GTA Barley Standards 20	
DUALTY PARAMETER SPECIFICATION COMMENT MA Includes any 2, Row or Barley/TBarley/2 variety and barley of any season NA Vision MA (%) 12.5 NA Vision MA (%) NA NX 62.5 (0° Moleture Basis Vision MA (%) NA NX 62.5 (0° Moleture Basis Vision MA (%) NA NX 62.5 (0° Moleture Basis Vision MA (%) NA An matter passing Introgen as Commodated Science - 40 strakes in the direction of the alors Strenning Ma (%) to weight) NA Hantler passing Introgen as Commodated Science - 40 strakes in the direction of the alors Seminative Capacity Min (%) NA Hold Carminative Capacity (80) Strenning Ma (%) to yought) NA RV and the alors Seminative Capacity Min (%) NA RV and the alors Seminative Capacity Min (%) NA RV and the alors Seminative Capacity Min (%) NA RV and the alors Seminative Carminative Asset (%) to commit asset (%) to commit asset (%) to commit asset (%) NA Seminative Carminative Asset (%) to commit asset (%) NA Seminative Capacity Min (%) Seminative Carminative Asset (%) NA </th <th></th> <th></th> <th></th> <th></th>				
Variation Variation (% by count) NA Includes any 2 Row or Barley//Barley2 variety and barley of any season Orders Min (%) NA NX 6.25 (0 % Molsture Basis Protein Min (%) NA NX 6.25 (0 % Molsture Basis Protein Min (%) NA NX 6.25 (0 % Molsture Basis Frace Waaph Min (kgh) 66.5 All matter remaining abore 3.250ms solited screen - 40 shakes in the direction of the deta Streaming Max (% by weight) 15.0 All matter remaining abore 3.250ms solited screen - 40 shakes in the direction of the deta Streaming Max (% by weight) 16.0 All matter passing firrough a 2.20ms stated screen - 40 shakes in the direction of the deta Streaming Max (% by weight) 16.0 All matter passing firrough a 2.20ms stated screen - 40 shakes in the direction of the deta Streaming Kar (% by count, 100 grain sample) 16.0 NA Deficition Grains Max - (% by count, 100 grain sample) 16.0 Streaming Kar (% by count, 100 grain sample) 10.0 Streaming Kar (% by count, 100 grain sample) 10.0 Streaming Kar (% by count, 100 grain sample) 10.0 Streaming Kar (% by count, 100 grain sample) 10.0 Streaming Kar (% by count, 100 grain sample) 10.0		SPECIFICATION		
Moliture Basis 12.5 Profers Min (%) NA Variant Min (% by weight) NA Stransmission Encorp Min (% by weight) NA Min Min (% by weight) NA Stand Stransmission Encorp Min (% b) NA Stand Strang Min (% b) NA Stand St				lev of any season
Protein Max (%) NA Ear Weight Min (% by weight) NA All matter presents groups a 2.50mm slotted screen – 40 shakes in the direction of the ions and the screen – 40 shakes in the direction of the ions and the screen – 40 shakes in the direction of the ions and the screen – 40 shakes in the direction of the ions and the screen – 40 shakes in the direction of the ions and the screen – 40 shakes in the direction of the ions and the screen – 40 shakes in the direction of the ions and the screen – 40 shakes in the direction of the ions and the screen – 40 shakes in the direction of the ions and the screen – 40 shakes in the direction of the ions and the screen – 40 shakes in the direction of the screen – 40 shakes in the directio	Moisture Max (%)			
Fear Weight) E2.5 If matter paraling above a 2.50mm sloted screen – 40 shakes in the direction of the slots dcreen – 40 shakes – 40 shakes dcreen – 40 shakes dcreen – 40 shakes –	Protein Min (%)	NA	N X 6.25 @ 0% Moisture Basis	
Reamine Min (% by weight) NA All matter remaining above a 2.50mm slotted screen - 40 shakes in the direction of the also. Screenings Max (% by weight) 15.0 All matter passing through a 2.20mm slotted screen - 40 shakes in the alloc. Serimative Engraph Min (%) NA 108 derivative as a streng strength a 2.20mm slotted screen - 40 shakes in the alloc. Serimative Engraph Min (%) NA 108 derivative as a strength and the alloc. Serimative Engraph Min (%) NA Falling Number Kin (alloc.) NA Serimative Engraph Min (%) NA Falling Number Kin (alloc.) NA Serimative Engraph Min (%) NA Cleared of the alloc. NA Serimative Engraph NA Cleared of the alloc. NA Serimative Engraph NA Distringt NA Serimative Engraph (Court per hall file) S0 Serimative Engraph NA Distringt NA Serimative Engraph (Court per hall file) S0 Serimative Engraph NA Diversitions Strengt (Sun (Court per hall file) S0 What (Court per hall file) S0 Seriening Seriening Seriening (Sun (Court per hall file) S0 What (Strengt (Court per hall	Protein Max (%)			
valarition (in (b) Weight) NA direction of the slots Spremingstark (C) by weight) 15.0 All matter passing through a 2.20mm slotted screen – 40 shakes in the direction of the slots Similation (Encrypt Min (Si)) NA ICOS #mil Centralistic Encrypt (Est) Similation (Six (Six (Similation (Six (Six (Six (Six (Six (Six (Six (Six	Test Weight Min (kg/hl)	62.5		
Bold mig Max (% by Weight) 11:30 direction of the slots Seminative Energy Min (%) NA 108 Amil Germinative Energy test Seminative Energy Min (%) NA 108 End Germinative Energy test Seminative Energy Min (%) NA 108 End Germinative Energy test Seminative Energy Min (%) NA 108 Energy test Defective Grains Max - (% by count, 100 grain sample, unless otherwise stated) NA Defective Grains Max - (% by count, 100 grain sample, unless otherwise stated) NA Severely Damaged (count per hall litter) 50 Defective Grains Max - (count of secold total per hall litter) 20 Foreign Seed Contaminants Max - (count of secold total per hall litter) 20 Foreign Seed Contaminants Max - (count of secold total per hall litter) 20 Foreign Seed Contaminants Max - (count of secold total per hall litter) 20 Ype 1 (individual seeds) 8 20 Ype 2 Wild Oas, Wild Cons,	Retention Min (% by weight)	NA		shakes in the
Bernmante Capacity Min (rik) NA IOB Germinatre Capacity (stain) alling Number Min (units) NA Falling Number Result Defective Grains Max - (sb by count, 100 grain sample, unless otherwise stated) NA Stat NA Defective Grains Max - (sb by count, 100 grain sample, unless otherwise stated) NA Stat Toppad NA Detavoid NA Stating Summary Count per hall ittre, unless otherwise stated) 10 NA Stating Summary Count per hall ittre, unless otherwise stated) 20 20 Ororigin Crain NA Soverey Dragmary Count per hall ittre, unless otherwise stated) 20 Ororigin Crain 500 What Cause Null Facility Per yet New Zamary Count per hall ittre, unless otherwise stated) 20 Ororigin Crain 500 What Cause Null Facility Per yet New Zamary Cluber Uback) 20 Gradino h 100 Bardy with Gradin Peops, New Zamary Peops, Pienz Zamary Pe	Screenings Max (% by weight)	15.0		hakes in the
Bajed Visco Analyzer Min (units) NA RVA units Defective Grains Max - (% by count, 100 grain sample, unless ofherwise stated) NA Cleaved NA Defective Grains Max - (% by count, 100 grain sample, unless ofherwise stated) NA Cleaved NA Bart Tipped NA Distorted So So Bart Tipped NA Distorted So So Sixtinnings NA Distorted So So Bart Tipped NA Distorted So So Sixtinnings NA Distorted So So Sixtinnings NA Bart Graph So So Sixtinnings NA Distorted Research Sixting So So So Sixtinnings NA Distorted Research Sixting So So So So Sixtinnings NA Distorted Research Sixting So	Germinative Energy Min (%)			
Paining Number Min (sec) NA Falling Number result Defective Grains Max - (% by count, 100 grain sample, unless otherwise stated) NA Cleaved NA Sprouted NA Distorted NA Distorted NA Sprouted NA Distorted NA Distorted NA Jark Tipped NA Distorted 10 10 String Sprouted NA Distorted 10 10 String Sprouted NA Distorted 10				
Defective Grains Max - (%, by count, 100 grain sample, unless otherwise stated) NA Shot Nii Broken (% wt 100 grain sample) 5.0 Shot Ark Tipped Nii Broken (% wt 100 grain sample) 5.0 Shot Mark Tipped Nii Distorted 10 Shot Mark Tipped Nii Distorted 10 Shot Mark Tipped Nii Distorted 10 Shot Mark Tipped Nii Severel Damaged (count per hall titre, unless otherwise stated) 20 Strong Grain Soo Wheat Count Per National Shot Mark Tippe, Thicke Cultivated Oats, Rice 20 Oraging Grain Soo Wheat Count Per National Shot Mark Tippe, Thicke Per National Per National Shot Mark Tippe, Thicke Per National Per National Shot Mark Tippe, Thist Per National Shot Mark Tippe, Thist Per National Shot Mark Tippe, Thist Per National Pe				
Shot NA Cleaved NA Sprouled Nu Broken (% wt 100 gram sample) 5.0 Dark Tipped NA Distorted 10 Skinnings NA Dy Green or Sappy NA Skinnings NA Dy Green or Sappy NA Skinnings NA Severely Damaged (court per hall filter, gries or therwise stated) 20 Foreign Seed Contaminants Max - (count of seeds in total per hall filter, gries or therwise stated) 20 20 Gradgin Grain 500 Wheat, Cereal Kyo, Triciale, Culivated Oats, Rice 20 Attainto b 100 Eldowy Md Popy, New Zealand Spinach, Parthenium Weed (OLD only), Saffron Thistle 20 Saffron Thistle Castor OI Plant, Croinder, Crow Garlic Wild Garlic, Darling Pea, Opum 20 Ype 2 NI Poppy, Parthenium Weed (NSW/NCA), Peanut seeds and pods, Ragweed, Rattiper Science, UNI Scien				
Sprouted Nii Broken (% wit 100 gram sample) 5.0 Dark Tipped NA Distorted 10 Bield Fungi NA Distorted 10 Bield Fungi NA Distorted 10 Storting Sovering Grain 2 Stortegin Grain 650 Witk Cereal Rys. Triticals. Cultivated Oats. Sice Grain remaining a bove the screen). 20 Stortegin Grain 650 Witk Oats. Witk Roden Rode. Cultivated Oats. Sice Grain remaining a forsen. Parket River, P	Shot			NA
Tead Fungi NA Dry Green or Sappy NA Skinnings NA Severely Drangad (count per hall litre, grain remaining above the soreen). 2 Strinings NA Severely Drangad (count per hall litre, grain remaining above the soreen). 2 Strinings Staining (count per hall litre) 85 Phick Funge Staining (count per hall litre, grain remaining above the soreen). 2 Strining Strining Count per hall litre) 500 Wheat, Crearel KPE, Trinicale, Cutitivated Oats, Rice 2 Strining Strining Count per hall litre) 500 Wited Qass, Wite Radian Pods 2 Yatation b 100 Bartors Wite Colume Advanced, Cutitivated Oats, Rice Proper, Field Poppy, Horned Colory, Wite Colory, New Zealand Spinach, Parthenium Weed (Clou Only). Saffron Thistic Calcorynth, Jute, Long Head Poppy, Mexican Popy, Field Poppy, Honed Colory, Vige 3 2 Type 1 Barturet Bur, Belvinna, Branched Brooman, Honenium Weed (Clou Only). 2 Saffron Thistic Cape Tulip, Cottonseed, Dodder, Moogora Bur, Thornapple Ype 3 Type 3 4 Vecht Trae), Vecht (Connead). 2 Ype 4 Double Gees/Spiny Terms Three Comered Jack Barturet Burk Burk (Supkin). Ype	Sprouted			
Skinnings NA Soverely Damaged (count per half litre, grain remaining above the screen) 2 neet Damaged (count per half litre) 85 Pink Fungal Staining (count per half litre, unain remaining provide) 20 Sovereigh Seed Contaminants Max - (count of seeds in total per half litre, unains of the screen) 20 20 Sovereigh Seed Contaminants Max - (count of seeds in total per half litre, unains of the screen screen) 20 20 Sovereigh Seed Contaminants Max - (count of seeds in total per half litre, unains of the screen screen screen) 20 20 Sovereigh Contaminants Max - (count of seeds in total per half litre, unains of the screen scr	Dark Tipped	NA		10
NM above file screening Am above file screening Am above file screening	Field Fungi	NA	Dry Green or Sappy	NA
Oreign Seed Contaminants Max - (count of seeds in total per half tire, unless otherwise stated) Otherwise stated) Greign Grain 50 Whid Cats, Wild Radish Pods Variation b 100 Brakey with Coloured Aleurone Layer (blue / black) Grain b 100 Brakey with Coloured Aleurone Layer (blue / black) Calcorynth, Jute, Long Head Popy, Moxican Popy, Field Popy, Horned Popy, Wild Popy, New Zealand Spirach, Parthenium Weed (SWU/CSA), Pearut seeds and pods, Ragweed, Rattlepods, Statrum, St. John's Wort Type 1 Calsor OP Plant, Coriander, Crow Garlic/ Wild Garlic, Darling Pea, Oplum Pype 2 Castor OP Plant, Coriander, Crow Garlic/ Wild Garlic, Darling Pea, Oplum Yupa 3a 2 Castor OP Plant, Coriander, Noopona Burr, Homappie Yupa 3a 2 Castor Tube, Coriander, Noopona Burr, Homappie Yupa 3a 4 seeds / 1 pod Hothweed, Mightshades, Dadder, Noopona Burr, Homappie Yupe 4 20 Horkmeed, Tightshades, Paddy Melon, Skeleon Weed, Variegated Tribite Yupe 5 40 Knapweed (Creeping/Russa), Seatami Pae, Pattersoris Cuse/ Salvakon Jane Yupe 6 40 Columbus Grass, Johnson Grass Yupe 7a 10 Cleaphylourbus Grass, Johnson Grass Yupe 7a	Skinnings	NA		2
Foreign Grain 500 Wheat, Cereal Rye, Triticle, Cultivated Oats, Nile Adah Pods Variation a 50 Wild Oats, Will Adah Pods Variation b 100 Barley with Coloured Aleurone Layer (Ditue / black) Startion b Colocynth, Jule, Long Head Popy, Mexican Popy, Field Popy, Nerred Ype 1 (individual seeds) 8 Poppy, Wild Popp, New Zealland Spinach, Parthenium Weed (QLD only), Saffron Thistie Ype 2 Nil Poppy, Wild Popp, New Cealland Spinach, Parthenium Weed (QLD only), Saffron Thistie Ype 3a 2 Battiepdds, Starburr, SL Johns Wort Ype 3b 4 Yeed (Commercial) Ype 3b 4 Yeed (Commercial) Ype 3a 1 Double GeasSpiny EmaxThree Commercial) Ype 3b 4 Yeed (Commercial) Ype 3b 4 Yeed (Commercial) Ype 4 20 Heitotrope (Bue), Heitotrope (Commercial) Ype 5 40 Heitotrope (Bue), Heitotrope Res. Patterson's Curve/Selection Jane Ype 6 40 Columbus Grass, Johnson Grass Ype 7b 10 Kneweed (Arstalling Advised Heads, Selectin Weed, Valarigedited Thistie Y	Insect Damaged (count per half litre)			20
Jariation a 50 Wild Qats, Wild Radish Pods Jariation b 100 Barley with Colourd Aleurone Layer (blue / black) Type 1 (individual seeds) 8 Poppy, New Zealand Spinach, Parthenium Weed (QLD only), Saffron Thistle Type 2 Nil Calcoryth, Jule, Long Head Popy, Hear Zealand Spinach, Parthenium Weed (NLD only), Saffron Thistle Type 3 Castor Oli Plant, Coriander, Crow Garlio Wild Garlic, Darling Pea, Optum Poppy, Parthenium Weed (NLW/WIC/SA), Peanut seeds and pods, Ragweed, Rattlepods, Starburd, Editorse, Blue, Head/Caltrop/Cats Head, Castor Valle, Medicope (Bun, Medicope (Common) Type 3 4 Vetch (Tarie), Vetch (Common) Type 4 20 Bindweed (Field), Cullearl Mignonetts eaced or pods, Darnel (Drake Seed), Hexham Scennt/Melia (on) acceptable if no taining odour is present), Hoary Creas, Mintweed (Nightshades, Paddy Meol, Skelton Weed, Variegating Thistle Type 5 40 Knaweed (Sead Beans, Chickpeas, Clover, Corr (Maize), Cowpea, Faba Beans, Lennis, Lupins, Peas (Fiel), Medic Pods, Safflower, Soybean, Sunflower and any other seeds or pods, Safflower, Soybean, Sunflower and any other seeds or pods, Safflower, Soybean, Sunflower and any other seeds or pods, Safflower, Soybean, Sunflower and any other Soff and Specified in Types 1-7(a), Foreign Grain, Variation (a or 1) or in SFS Fiele Medic Pods, Safflower, Soy				
Jariation b 100 Barley with Coloured Aleurone Layer (blue / black). Carlation b Colocynth, Jule, Long Head Poppy, Neide Cappy, New Zealand Spinach, Parthenium Weed (QLD only), Saffron Thistie Type 1 (individual seeds) 8 Colocynth, Jule, Long Head Poppy, New Zealand Spinach, Parthenium Weed (QLD only), Saffron Thistie Type 2 Nil Poppy, Wild Poppy, New Zealand Spinach, Parthenium Weed (NSW/IC/CSA), Peant seeds and pods, Ragweed, Rattlepods, Starburr, SL John's Wort Type 3a 2 Castor OII Plant, Coriander, Crow Garlid Wild Garlic, Darling Pesa, Opium Type 3a 2 Bathurst Burr, Belvine, Branched Broomrape, Bulls Head/Caltrop/Cats Head, Caspe Tulip, Centonseed, Dodder, Noogoora Burr, Thomapple Ype 3a 4 Vetch Tare), Vetch (Commercial) Ype 3d 1 Double Geas/Spiny Emex/Three Commerd Jack Type 4 20 Headroantic (only acceptable in to taining double is present), Hoary Cress, Mintweed, Nightshades, Paddy Melon, Skeloton Weed, Variegated Thistie Type 5 40 Knagweed (Creeping/Russian), Sestania Pea, Patterson's Curse/ Salvation Jane Type 7a 10 Bears, Lentis, Lupins, Peas (Field), Medic Pods, Saffrower, Soybean, Sunflower and any other seeds or pods greater than 5mm in diameter including braad bean fype 7b 150 Forow barley, Bindweed (Aus	8			
Kype 1 (individual seeds) Colocyth, Jute. Long Head Oppy, Mexican Oppy, Field Oppy, Vield Oppy, Niev Zealand Spinach, Parthenium Weed (Do only), Saffron Thistie rype 2 Nii Castor Oil Plant, Coriander, Crow Garlic/ Wild Garlic, Darling Pea, Opium Poppy, Vield Poppy, Niev Zealand Spinach, Parthenium Weed (Do only), Ratlepods, Statrur, St. John's Wort rype 3a 2 Castor Oil Plant, Coriander, Crow Garlic/ Wild Garlic, Darling Pea, Opium Poppy, Parthenium Weed (USW/VIC/SA), Peanut seeds and pods, Ragweed, Ratlepods, Statrur, St. John's Wort rype 3a 2 Castor Oil Plant, Coriander, Crow Garlic/ Wild Garlic, Darling Pea, Opium Poppy, Vield Pool, Statrur, St. John's Wort rype 3a 4 Vetch (Tare), Vetch (Common) rype 3a 1 Double Gees/Spiny Emex/Three Cornered Jack Bindwed (Field), Cutted Mignonetts seeds or pods, Darnel (Drake Seed), Hexham Scont/Meilot (only Alco), Ratel Medica, Nather Seeds, Nathere Seeds, Nathere Seeds, Nather Seeds, Nather Seeds, Nathere Seed				
Sype 1 (individual seeds) 8 Poppy, Wild Poppy, New Zealand Spinach, Parthenium Weed (QLD only), Saffron Thistie rype 2 Nill Castor Oil Plant, Coriander, Crow Garlic/ Wild Garlic, Darling Pea, Opium Poppy, Parthenium Weed (NSWV/CISA), Peanut seeds and pods, Rayweed, Rattlepods, Starbur, St. Johns Wort rype 3a 2 Bathurst Burr, Belvine, Branched Broomrape, Bulls Head/Catrop/Cast Head, Cape Tulp, Cottonseed, Dodder, Noogoora Burr, Thomapple Vype 30 4 Vetch (Tare), Vetch (Commercia) Type 33 1 Double Gees/Spiny Emer/Three Correred Jack Bindweed (Field), Cutted Mignonetts seeds or pods, Damel (Drake Seed), Type 5 Bindweed (Field), Cutted Mignonetts seeds or pods, Damel (Drake Seed), Hearh Scent/Wellot (only acceptable if no taining dow is present), Hoary Cress, Mintweed, Nightshades, Paddy Melon, Skeleton Weed, Variegated Tristie rype 5 40 Knapweed (Creeping/Russian), Sesbania Pea, Patterson's Curse/ Salvaton Jane Urge 5 rype 7a 10 Beans, Lentils, Lupins, Peas (Field), Medic Pods, Saffwer, Soybeen, Sunflower and any other seeds or pods greater than 5rm in diameter including broadbean rype 7b 150 Foreign Seeds not specified in Types 1-7(b), Foreign Grain, Variation (a or b) that Fail below the 2 Zonythum Grain, Three Hom Bedstraw, Turnip Weed Pod and any other Foreign Seed not specified in Types 1-7(b), Foreign Grain, Variation (a or b) that Fail below the 2 Zonythum Grain, Neraled Stores, Scarrot b) that fail below the 2 Zonythum	Variation b	100	Barley with Coloured Aleurone Layer (blue / black)	Poppy Horned
Type 2 Nii Poppy, Parthenium Weed (NSW/VIC/SA), Peanut seeds and pods, Ragweed, Rattegods, Starburr, St. John's Wort rype 3a 2 Bathurst Burr, Bell/ine, Branched Broomrape, Bulls Head/Caltrop/Cats Head, Cape Tulp, Cottonseed, Dodder, Noogoora Burr, Thornapple Ype 3a 4 Vetch (Tare), Vetch (Commercial) Ype 3a 4 Vetch (Tare), Vetch (Commercial) Ype 3d 4 Vetch (Tare), Vetch (Commercial) Ype 3d 1 Double Gees/Spiny Temes/Three Common) Ype 4 20 Eindweed (Ion) acceptable in to tainting odour is present), Hoary Cress, Minweed, Nightshades, Paddy Melon, Skeleton Weed, Variegated Thiste Ype 5 40 Knapweed (Creeping/Russian), Sebania Pea, Patterson's Curser Salvation Jane. Ype 6 40 Columbus Grass, Johnson Grass rype 7a 10 Surflower and any other seeds or pods, Saftower, Soybean, Surflower and any other seeds or pods greater than Smm in diameter including broad bean. rype 7b 150 6 Foreign Seed not specified in Types 1-7(b), Foreign Grain, Variation (a or b) that fail below the 2.20mm screen during the Screenings process Other Contaminants Max - (count per half litte, unless otherwise stated) Other than all and covered Smut, any Cereal Ergot 1.0 Other than fall de	Type 1 (individual seeds)	8	Poppy, Wild Poppy, New Zealand Spinach, Parthenium Weed (QLD only),	
Type 3a 2 Bathurst Burr, Belline, Branched Broomrape, Bulls Head/Caltrop/Calts Head, Cape Tulp, Cottonseed, Dodder, Noogona Burr, Thomapple Type 3b 4 Vetch (Tare), Vetch (Commercial) Type 3d 1 Double Gees/Spiny Emex/Three Cornered Jack Bindweed (Filed), Cultisal Mignonetic seeds or pods, Darnel (Drake Seed), Hexham Scent/Meliot (only acceptable in to taining odour is present), Hoary Cress, Mintweed, Mightshades, Paddy Melon, Sketeton Weed, Variegated Thistie Type 5 40 Knapweed (Creeping/Russian), Sesbania Pea, Patterson's Curse/ Salvation Jane (Pye 6 Type 7a 10 Sanda Beans, Chickpeas, Clover, Corn (Maize), Cowpea, Faba Beans, Lentils, Lupins, Peas (Giled), Medic PodS, Salflower, Soybean, Sunflower and any other seeds or pods greater than 5mm in diameter including broad bean fype 7b 10 Sanda Veter, Bindweed (Risch, Brome Creas, Carrot Weed, Musk Weed, Onion Weed, Nalarias (Giumes, Poverty Weed, Ryegrass on stalk, Sheep Weed, Sorghum Grain, Three Horn Bedstraw, Turing Weed Pod and any other Foreign Seeds or bysecified in Types 1-7(a), Foreign Grain, Variation (a or b) or SFS Small Foreign Seeds (% by weight) 1.0 Other than already specified Screen Singer Grain, Variation (a or b) that fall below the 2.20mm screen during the Screenings process Dther Contaminants Max - (count per half litre, unless otherwise stated) Order than already specified Trestor SFS Other than already specified in ryp	Туре 2	Nil	Poppy, Parthenium Weed (NSW/VIC/SA), Peanut seeds and pods, Ragweed,	
Type 3c 4 seeds / 1 pod Heliotrope (Blue), Heiotrope (Common) Type 3d 1 Double Gees/Spiny Emex/Three Commend Jack Fype 4 20 Bindweed (Field), Cutleaf Mignonette seeds or pods, Darnel (Drake Seed), Hexham Scent/Meliot (only acceptable if no tainting odour is present), Hoary Cress, Miniweed, Nightshades, Paddy Melon, Skeleton Weed, Variegtaled Thistie Fype 5 40 Columbus Grass, Miniweed, Nightshades, Paddy Melon, Skeleton Weed, Variegtaled Thistie Fype 6 40 Columbus Grass, Johnson Grass Fype 7a 10 Beans, Lentis, Lupins, Peas (Field), Medic Pods, Safflower, Soybean, Sundflower and any other seeds or pods greater than 5mm in diameter including broad bean Fype 7b 150 Foreign Seed (Australian), Bindweed (Black), Brome Grass, Carrot Weed, Musk Weed, Onion Weed, Phalaris Glumes, Povetry Weed, Ryegrass on stalk, Sheep Weed, Norin Weed, Phalaris Glumes, Povetry Weed, Ryegrass on stalk, Sheep Weed, Sorghum Grain, Turing Weed Pod and any other Foreign Seed not specified in Types 1-7(a), Foreign Grain, Variation (a or b) that tall below the 2.20mm screen during the Screenings process Other Contaminants Max - (count per half litre, unless otherwise stated) Other than already specified Oreign Material (% by weight) 1.0 Other than already specified Detare Ergot (lente load) Nil Includes Ball and Covered Smut, any Creal Ergot Actas (Lei	Туре За	2	Bathurst Burr, Bellvine, Branched Broomrape, Bulls Head/Caltrop/Cats Head,	
Type 3d 1 Double Geers/Spiny Emex/Three Corrierd Jack Fype 3d 1 Bindweed (Field). Cutted Mignonette seeds or pods, Darnel (Drake Seed), Hexham Scent/Meliot (only acceptable if no tainting odour is present), Hoary Cress, Mintweed (Nightshades, Paddy Melon, Skeleton Weed, Variegated Thiste Fype 5 40 Knapweed (Creeping/Russian), Sesbania Pea, Patterson's Curse/ Salvation Jane Fype 6 40 Columbus Grass, Johnson Grass rype 7a 10 Adzuki Beans, Broda Beans, Chickpeas, Clover, Corn (Maize), Cowpea, Faba Beans, Lentils, Lupins, Peas (Field), Melior Pods, Safflower, Soybean, Sunflower and any other seeds or pods greater than 5mm in diameter incluing broad bean rype 7b 150 Foreign Seed (Austalian), Bindweed (Black), Brome Grass, Carrot Weed, Musk Weed, Onion Weed, Phalaris Glumes, Poverty Weed, Ryegrass on staki, Sheep Weed, Sorghum Grain, Three Horn Bedstraw, Turing Weed Pod and any other Foreign Seed not specified in Types 1-7(a), Foreign Grain, Variation (a or b) or in SFS Small Foreign Seeds (% by weight) 1.2 All Foreign Seeds not specified Other Contaminants Max - (count per half litre, unless otherwise stated) Other than already specified Scread Smut (length in cm) 0.1 Weight of all pieces present aligned end on end Pickled grain or artificial Colour (entire load) Nil Includes Ball and Covered Smut, any Cereal Ergot String M	Type 3b	4		
Bindweed (Field), Cutteaf Mignonette seeds or pods, Darnel (Drake Seed), Hexham Scent/Meliot (only acceptable if no tainting odour is present), Hoary Cress, Mintweed, Nightshades, Paddy Melon, Skeleton Weed, Variegated Thistle Type 5 40 Knapweed (Creeping/Russian), Sesbania Pea, Patterson's Curse/ Salvation Jane (Cress, Mintweed, Nightshades, Paddy Melon, Skeleton Weed, Variegated Thistle Type 6 40 Columbus Grass, Johnson Grass Adzuki Beans, Broad Beans, Chickpeas, Clover, Com (Maize), Cowpea, Faba Beans, Lendis, Lupins, Peas (Field), Medic Pods, Safflower, Soybean, Sunflower and any other seeds or pods greater than 5mm in diameter including broad bean fype 7b 10 Beans, Enrotal Beans, Chickpeas, Clover, Com (Maize), Cowpea, Faba Beans, Lendis, Lupins, Peas (Field), Medic Pods, Safflower, Soybean, Sunflower and any other seeds or pods greater than 5mm in diameter including broad bean fype 7b 150 6 row barley, Bindweed (Australian), Bindweed (Black), Brome Grass, Carrot Weed, Musk Weed, Onion Weed, Phalaris Glumes, Poverty Weed Pod and any other Foreign Seed not specified in Types 1-7(b), Foreign Grain, Variation (a or b) that fall below the 2.20mm screen during the Screenings process Other Contaminatis Max - (count per half litre, unless otherwise stated) 1.0 Other than already specified includes Ball and Covered Smut, any Cereal Ergot Greate Smut / Cereal Ergot (length in grams) 0.1 Includes Rutherglen bugs, ladybirds, grasshoppers/locusts, silona weevils, includes Rutherglen bugs, ladybirds, grasshoppers/locusts, silona weevils, wood bugs &	Type 3c	4 seeds / 1 pod		
Prype 4 20 Hexham Scent/Meliot (only acceptable if no tainting odour is present), Hoary Cress, Mintweed, Nightshades, Paddy Melon, Skeleton Weed, Variegated Thistle Fype 5 40 Knapweed (Creeping/Russian), Sesbania Pea, Patterson's Curse/ Salvation Jane (Ype 6 40 Columbus Grass, Johnson Grass Fype 7a 10 Beans, Lentils, Lupins, Peas (Field), Medic Pods, Saffower, Soybean, Sunflower and any other seeds or pods greater than 5mm in diameter including broad bean Fype 7b 150 6 row barley, Bindweed (Australian), Bindweed (Black), Brome Grass, Carrot Weed, Musk Weed, Onion Weed, Phalaris Glumes, Poverty Weed, Ryegrass on stalk, Sheep Weed, Sorghum Grain, Three Horn Bedstraw, Turnip Weed Pod and any other Foreign Seed not specified in Types 1-7(a), Foreign Grain, Variation (a or b) or in SFS Small Foreign Seeds (% by weight) 1.2 All Foreign Seeds not specified Stread Contaminants Max - (count per half litre, unless otherwise stated) Other than already specified Soreal Ergot (length in cm) 0.5 Length of all piceos per hall litre Order and any other Soreign Material (weight in grams) 0.1 Weight of all piceos per hall litre Syegrass Ergot (length in cm) 0.5 Length of all piceos per hall litre Order Contaminants Max - (count per half litre, unless otherwise stated) Other than already specified Creeral Ergot (length i	Type 3d	1		
Type 6 40 Columbus Grass, Johnson Grass Type 7a 10 Adzuki Beans, Broad Beans, Chickpeas, Clover, Corn (Maize), Cowpean, Sunflower and any other seeds or pods greater than 5mm in diameter including broad bean Fype 7a 10 Beans, Lentits, Lupins, Peas (Field), Medic Pods, Safflower, Soybean, Sunflower and any other seeds or pods greater than 5mm in diameter including broad bean Fype 7b 150 6 row barley, Bindweed (Australian), Bindweed (Black), Brome Grass, Carrot Weed, Musk Weed, Onion Weed, Phalaris Glumes, Poverty Weed, Ryegrass on stalk, Sheep Weed, Sorghum Grain, Three Horn Bedstraw, Turnip Weed Pod and any other Foreign Seed not specified in Types 1-7(a), Foreign Grain, Variation (a or b) or in SFS Small Foreign Seeds (% by weight) 1.2 All Foreign Seeds not specified in Types 1-7(b), Foreign Grain, Variation (a or b) that fall below the 2.20mm screen during the Screenings process Other Contaminants Max - (count per half litre, unless otherwise stated) 1.0 Other than already specified Oreign Material (% by weight) 1.0 Other than already specified Columing Sygerass Ergot (length in cm) 0.5 Length of all pieces present aligned end on end Pickled grain or artificial colouring Chemicals Not Approved for Barley (entire load) Nii Pickled grain or artificial colouring Nii Stored Grain Insects & Pea Weevil – Live (entire load) </td <td>Туре 4</td> <td>20</td> <td colspan="2">Hexham Scent/Meliot (only acceptable if no tainting odour is present), Hoary Cress, Mintweed, Nightshades, Paddy Melon, Skeleton Weed, Variegated</td>	Туре 4	20	Hexham Scent/Meliot (only acceptable if no tainting odour is present), Hoary Cress, Mintweed, Nightshades, Paddy Melon, Skeleton Weed, Variegated	
Adzuki Beans, Broad Beans, Chickpeas, Clover, Corn (Maize), Cowpea, Faba Beans, Lentils, Lupins, Peas (Field), Medic Pods, Safflower, Soybean, Sunflower and any other seeds or pods greater than 5mm in diameter including broad bean Fype 7a 10 Sunflower and any other seeds or pods greater than 5mm in diameter including broad bean Fype 7b 150 G row barley, Bindweed (Australian), Bindweed (Black), Brome Grass, Carrot Weed, Musk Weed, Onion Weed, Phalaris Glumes, Poverty Weed, Ryegrass on stalk, Sheep Weed, Sorghum Grain, Three Horn Bedstraw, Turnip Weed Pod and any other Foreign Seed not specified in Types 1-7(a), Foreign Grain, Variation (a or b) or in SFS Small Foreign Seeds (% by weight) 1.2 All Foreign Seeds not specified in Types 1-7(b), Foreign Grain, Variation (a or b) that fail below the 2.20mm screen during the Screenings process Other Contaminants Max - (count per half litre, unless otherwise stated) Other than already specified Foreign Material (% by weight) 1.0 Other than already specified Loces Smut (weight in grams) 0.1 Weight of all pieces per half litre Ryegrass Ergot (lentire load) Nii Pickled grain or artificial colouring Chemicals Not Approved for Barley (entire load) Nii Residues of any chemical compound not approved for barley, used in contravention of the labelled instructions or chemicals in excess of the MRL Stored Grain Insects & Pea Weevil – Live (entire load) Nii A	Туре 5	40		
Type 7a 10 Beans, Lentils, Lupins, Peas (Field), Medic Pods, Safflower, Soybean, Sunflower and any other seeds or pods greater than 5mm in diameter including broad bean Fype 7b 6 row barley, Bindweed (Australian), Bindweed (Black), Brome Grass, Carrot Weed, Musk Weed, Onion Weed, Phalaris Glumes, Poverty Weed, Ryegrass on stalk, Sheep Weed, Sorghum Grain, Three Horn Bedstraw, Turnip Weed Pod and any other Foreign Seed not specified in Types 1-7(a), Foreign Grain, Variation (a or b) or in SFS Small Foreign Seeds (% by weight) 1.2 All Foreign Seeds not specified in Types 1-7(b), Foreign Grain, Variation (a or b) that Tall below the 2.20mm screen during the Screenings process Other Contaminants Max - (count per half litre, unless otherwise stated - Foreign Material (% by weight) 1.0 Other than already specified Cereal Ergot (entire load) Nili Includes Ball and Covered Smut, any Cereal Ergot Swaft Compounds or Artificial Colour (entire load) Nili Picklegrain or artificial colouring Chemicals Not Approved for Barley (entire load) Nili Residues of any chemical colouring Stored Grain Insects & Pea Weevil – Live (entire load) Nili All fiels stages nesets – Large, Live or Dead 3 wood bugs & pea weevil (dead only) Shand 50 Individual grains Stand	Туре 6	40	Columbus Grass, Johnson Grass	
Fype 7b Weed, Musk Weed, Onion Weed, Phalaris Glumes, Poverty Weed, Ryegrass on stalk, Sheep Weed, Sorghum Grain, Three Horn Bedstraw, Turnip Weed Pod and any other Foreign Seed not specified in Types 1-7(a), Foreign Grain, Variation (a or b) or in SFS Small Foreign Seeds (% by weight) 1.2 All Foreign Seeds not specified in Types 1-7(b), Foreign Grain, Variation (a or b) that fall below the 2.20mm screen during the Screenings process Other Contaminants Max - (count per half litre, unless otherwise stated) 0.0 Other than already specified Cereal Smut / Cereal Ergot (entire load) Nil Includes Ball and Covered Smut, any Cereal Ergot cose Smut (weight in grams) 0.1 Weight of all pieces per half litre Syegrass Ergot (length in cm) 0.5 Length of all pieces present aligned end on end Pickling Compounds or Artificial Colour (entire load) Nil Residues of any chemical compound not approved for barley, used in contravention of the labelled instructions or chemicals in excess of the MRL Stored Grain Insects & Pea Weevil – Live (entire load) Nil All life stages nsects – Large, Live or Dead 1 Dead or alive Stand 50 Includes Rutherglen bugs, ladybirds, grasshoppers/locusts, sitona weevils, wood bugs & pea weevil (dead only) Stand 1 Dead or alive Stand	Туре 7а	10	Beans, Lentils, Lupins, Peas (Field), Medic Pods, Safflower, Soybean, Sunflower and any other seeds or pods greater than 5mm in diameter	
Small Foreign Seeds (% by weight) 1.2 All Foreign Seeds not specified in Types 1-7(b), Foreign Grain, Variation (a or b) that fall below the 2.20mm screen during the Screenings process Other Contaminants Max - (count per half litre, unless otherwise stated) 0 Other than already specified Oreign Material (% by weight) 1.0 Other than already specified Includes Ball and Covered Smut, any Cereal Ergot Careal Smut / Cereal Ergot (entire load) Nil Includes Ball and Covered Smut, any Cereal Ergot Jose Smut (weight in grams) 0.1 Weight of all pieces per half litre Syegrass Ergot (length in cm) 0.5 Length of all pieces present aligned end on end Pickling Compounds or Artificial Colour (entire load) Nil Pickled grain or artificial colouring Chemicals Not Approved for Barley (entire load) Nil All If fe stages Insects - Large, Live or Dead 3 Includes Rutherglen bugs, ladybirds, grasshoppers/locusts, sitona weevils, wood bugs & pea weevil (dead only) Snalls 1 Dead or alive Stored or alive Stores (g per 2.5L) 4.0 Total weight of all Stones retained above the 2.2mm & 2.5mm screen per 2.5L Objectionable Material (entire load) Nil Presence of meat meal, blood meal, fish meal, poultry	Туре 7b	150	6 row barley, Bindweed (Australian), Bindweed (Black), Brome Grass, Carrot Weed, Musk Weed, Onion Weed, Phalaris Glumes, Poverty Weed, Ryegrass on stalk, Sheep Weed, Sorghum Grain, Three Horn Bedstraw, Turnip Weed Pod and any other Foreign Seed not specified in Types 1-7(a), Foreign Grain,	
Foreign Material (% by weight) 1.0 Other than already specified Cereal Smut / Cereal Ergot (entire load) Nil Includes Ball and Covered Smut, any Cereal Ergot Loose Smut (weight in grams) 0.1 Weight of all pieces per half litre Ryegrass Ergot (length in cm) 0.5 Length of all pieces present aligned end on end Pickling Compounds or Artificial Colour (entire load) Nil Pickled grain or artificial colouring Chemicals Not Approved for Barley (entire load) Nil Residues of any chemical compound not approved for barley, used in contravention of the labelled instructions or chemicals in excess of the MRL Stored Grain Insects & Pea Weevil – Live (entire load) Nil All life stages Includes Rutherglen bugs, ladybirds, grasshoppers/locusts, sitona weevils, wood bugs & pea weevil (dead only) wood bugs & pea weevil (dead only) Snails 1 Dead or alive Sand 50 Individual grains Earth 3 5mm max in diameter Stores (g per 2.5L) 4.0 Total weight of all Stores retained above the 2.2mm & 2.5mm screen per 2.5L Nil Nil Presence of meat meal, blood meal, fish meal, or other animal proteins. Stick/Stubble (>3cm in length &/or 1cm in diameter, glass, concrete, metal, animal excreta, animal excreta, animal cacasses, tainting agents or any other	Small Foreign Seeds (% by weight)	1.2	All Foreign Seeds not specified in Types 1-7(b), Foreign (
Foreign Material (% by weight) 1.0 Other than already specified Cereal Smut / Cereal Ergot (entire load) Nil Includes Ball and Covered Smut, any Cereal Ergot Loose Smut (weight in grams) 0.1 Weight of all pieces per half litre Ryegrass Ergot (length in cm) 0.5 Length of all pieces present aligned end on end Pickling Compounds or Artificial Colour (entire load) Nil Pickled grain or artificial colouring Chemicals Not Approved for Barley (entire load) Nil Residues of any chemical compound not approved for barley, used in contravention of the labelled instructions or chemicals in excess of the MRL Stored Grain Insects & Pea Weevil – Live (entire load) Nil All life stages Includes Rutherglen bugs, ladybirds, grasshoppers/locusts, sitona weevils, wood bugs & pea weevil (dead only) wood bugs & pea weevil (dead only) Snails 1 Dead or alive Sand 50 Individual grains Earth 3 5mm max in diameter Stores (g per 2.5L) 4.0 Total weight of all Stores retained above the 2.2mm & 2.5mm screen per 2.5L Nil Nil Presence of meat meal, blood meal, fish meal, or other animal proteins. Stick/Stubble (>3cm in length &/or 1cm in diameter, glass, concrete, metal, animal excreta, animal excreta, animal cacasses, tainting agents or any other	Other Contaminants Max - (count per half litre,	unless otherwise stated	l)	
Loose Smut (weight in grams) 0.1 Weight of all pieces per half litre Ryegrass Ergot (length in cm) 0.5 Length of all pieces present aligned end on end Pickling Compounds or Artificial Colour (entire load) Nil Pickled grain or artificial colouring Chemicals Not Approved for Barley (entire load) Nil Residues of any chemical compound not approved for barley, used in contravention of the labelled instructions or chemicals in excess of the MRL Stored Grain Insects & Pea Weevil – Live (entire load) Nil All life stages Includes Rutherglen bugs, ladybirds, grasshoppers/locusts, sitona weevils, wood bugs & pea weevil (dead only) Nil Insects – Small, Live or Dead 10 Includes all species of aphid, mites & stored grain insects (dead only) Stand 50 Individual grains 1 Earth 3 5mm max in diameter Stones (g per 2.5L) 4.0 Total weight of all Stones retained above the 2.2mm & 2.5mm screen per 2.5L Objectionable Material (entire load) Nil Presence of meat meal, blood meal, fish meal, poultry offal meal or other animal proteins. Stick/Stubble (>3cm in length &/or 1cm in diameter), glass, concrete, metal, animal excreta, animal excreta, animal carcasses, tainting agents or any other commercially	Foreign Material (% by weight)	1.0	Other than already specified	
Ryegrass Ergot (length in cm) 0.5 Length of all pieces present aligned end on end Pickling Compounds or Artificial Colour (entire load) Nil Pickled grain or artificial colouring Chemicals Not Approved for Barley (entire load) Nil Residues of any chemical compound not approved for barley, used in contravention of the labelled instructions or chemicals in excess of the MRL Stored Grain Insects & Pea Weevil – Live (entire load) Nil All life stages nsects – Large, Live or Dead 3 Includes Rutherglen bugs, ladybirds, grasshoppers/locusts, sitona weevils, wood bugs & pea weevil (dead only) Snails 1 Dead or alive Sand 50 Individual grains Earth 3 5mm max in diameter Stores (g per 2.5L) 4.0 Total weight of all Stones retained above the 2.2mm & 2.5mm screen per 2.5L Objectionable Material (entire load) Nil Nil Presence of meat meal, blood meal, fish meal, poultry offal meal or other animal proteins. Stick/Stubble (>3cm in length &/or 1cm in diameter, glass, concrete, metal, animal excreta, animal carcasses, tainting agents or any other commercially	Cereal Smut / Cereal Ergot (entire load)			
Pickling Compounds or Artificial Colour (entire load) Nil Pickled grain or artificial colouring Chemicals Not Approved for Barley (entire load) Nil Residues of any chemical compound not approved for barley, used in contravention of the labelled instructions or chemicals in excess of the MRL Stored Grain Insects & Pea Weevil – Live (entire load) Nil All life stages Insects – Large, Live or Dead 3 Includes Rutherglen bugs, ladybirds, grasshoppers/locusts, sitona weevils, wood bugs & pea weevil (dead only) Snaets – Small, Live or Dead 10 Includes all species of aphid, mites & stored grain insects (dead only) Snails 1 Dead or alive Sand 50 Individual grains Earth 3 5mm max in diameter Stores (g per 2.5L) 4.0 Total weight of all Stones retained above the 2.2mm & 2.5mm screen per 2.5L Objectionable Material (entire load) Nil Nil			9	
Chemicals Not Approved for Barley (entire load) Nil Residues of any chemical compound not approved for barley, used in contravention of the labelled instructions or chemicals in excess of the MRL Stored Grain Insects & Pea Weevil – Live (entire load) Nil All life stages nsects – Large, Live or Dead 3 Includes Rutherglen bugs, ladybirds, grasshoppers/locusts, sitona weevils, wood bugs & pea weevil (dead only) nsects – Small, Live or Dead 10 Includes all species of aphid, mites & stored grain insects (dead only) Snails 1 Dead or alive Sand 50 Individual grains Earth 3 5mm max in diameter Stones (g per 2.5L) 4.0 Total weight of all Stones retained above the 2.2mm & 2.5mm screen per 2.5L Objectionable Material (entire load) Nil Nil				
Stored Grain Insects & Pea Weevil – Live (entire load) Nil All life stages nsects – Large, Live or Dead 3 Includes Rutherglen bugs, ladybirds, grasshoppers/locusts, sitona weevils, wood bugs & pea weevil (dead only) nsects – Small, Live or Dead 10 Includes all species of aphid, mites & stored grain insects (dead only) Snails 1 Dead or alive Sand 50 Individual grains Earth 3 5mm max in diameter Stones (g per 2.5L) 4.0 Total weight of all Stones retained above the 2.2mm & 2.5mm screen per 2.5L Objectionable Material (entire load) Nil Nil Presence of meat meal, blood meal, fish meal, poultry offal meal or other animal proteins. Stick/Stubble (>3cm in length &/or 1cm in diameter, glass, concrete, metal, animal excreta, animal carcasses, tainting agents or any other commercially	Chemicals Not Approved for Barley (entire load)		Residues of any chemical compound not approved for bar	
nsects – Large, Live or Dead 3 Includes Rutherglen bugs, ladybirds, grasshoppers/locusts, sitona weevils, wood bugs & pea weevil (dead only) nsects – Small, Live or Dead 10 Includes all species of aphid, mites & stored grain insects (dead only) Snails 1 Dead or alive Sand 50 Individual grains Earth 3 5mm max in diameter Stones (g per 2.5L) 4.0 Total weight of all Stones retained above the 2.2mm & 2.5mm screen per 2.5L Objectionable Material (entire load) Nil Nil	Stored Grain Insects & Pea Weevil – Live (entire load)	Nil		
nsects – Small, Live or Dead 10 Includes all species of aphid, mites & stored grain insects (dead only) Snails 1 Dead or alive Sand 50 Individual grains Earth 3 5mm max in diameter Stones (g per 2.5L) 4.0 Total weight of all Stones retained above the 2.2mm & 2.5mm screen per 2.5L Objectionable Material (entire load) Nil Presence of meat meal, blood meal, fish meal, poultry offal meal or other animal proteins. Stick/Stubble (>3cm in length &/or 1cm in diameter), glass, concrete, metal, animal excreta, animal carcasses, tainting agents or any other commercially	Insects – Large, Live or Dead		Includes Rutherglen bugs, ladybirds, grasshoppers/locusts	s, sitona weevils,
Snails 1 Dead or alive Sand 50 Individual grains Earth 3 5mm max in diameter Stones (g per 2.5L) 4.0 Total weight of all Stones retained above the 2.2mm & 2.5mm screen per 2.5L Objectionable Material (entire load) Nil Presence of meat meal, blood meal, fish meal, poultry offal meal or other animal proteins. Stick/Stubble (>3cm in length &/or 1cm in diameter), glass, concrete, metal, animal excreta, animal carcasses, tainting agents or any other commercially	Insects – Small, Live or Dead	10		(dead only)
3 5mm max in diameter Stones (g per 2.5L) 4.0 Total weight of all Stones retained above the 2.2mm & 2.5mm screen per 2.5L Dbjectionable Material (entire load) Nil Presence of meat meal, blood meal, fish meal, poultry offal meal or other animal proteins. Stick/Stubble (>3cm in length &/or 1cm in diameter), glass, concrete, metal, animal excreta, animal carcasses, tainting agents or any other commercially	Snails	1	Dead or alive	
Stones (g per 2.5L) 4.0 Total weight of all Stones retained above the 2.2mm & 2.5mm screen per 2.5L Dbjectionable Material (entire load) Nil Presence of meat meal, blood meal, fish meal, poultry offal meal or other animal proteins. Stick/Stubble (>3cm in length &/or 1cm in diameter), glass, concrete, metal, animal excreta, animal carcasses, tainting agents or any other commercially	Sand		0	
Display Presence of meat meal, blood meal, fish meal, poultry offal meal or other animal proteins. Stick/Stubble (>3cm in length &/or 1cm in diameter), glass, concrete, metal, animal excreta, animal carcasses, tainting agents or any other commercially	Earth			
Detectionable Material (entire load) nil metal, animal excreta, animal carcasses, tainting agents or any other commercially			Presence of meat meal, blood meal, fish meal, poultry offal me	al or other animal
	Objectionable Material (entire load)	Nil	metal, animal excreta, animal carcasses, tainting agents or any other commercially	



Commodity: Barley Grade: BARLEY2		Season: 2020/21 Standard Reference No.: CSG 11	
QUALITY PARAMETER	SPECIFICATION	COMMENT	
Varietal Purity Min (% by count)	NA	Includes any 2 Row or Barley1/Barley2 variety and barley	y of any season
Moisture Max (%)	12.5		
Protein Min (%)	NA	N X 6.25 @ 0% Moisture Basis	
Protein Max (%)	NA		
Test Weight Min (kg/hl)	60.0		
Retention Min (% by weight)	NA	All matter remaining above a 2.50mm slotted screen – 40 direction of the slots	
Screenings Max (% by weight)	25.0	All matter passing through a 2.20mm slotted screen – 40 direction of the slots	shakes in the
Germinative Energy Min (%)	NA	IOB 4ml Germinative Energy test	
Germinative Capacity Min (%)	NA	IOB Germinative Capacity (stain)	
Rapid Visco Analyser Min (units)	NA	RVA units	
Falling Number Min (sec)	NA	Falling Number result	
Defective Grains Max - (% by count, 100 grain sa			
Shot	N/A	Cleaved	NA
Sprouted	5	Broken (% wt 100 gram sample)	5.0
Dark Tipped	NA	Distorted	10
Field Fungi	NA	Dry Green or Sappy	NA
Skinnings	NA	Severely Damaged (count per half litre, grain remaining above the screen)	5
Insect Damaged (count per half litre)	85	Pink Fungal Staining (count per half litre)	30
Foreign Seed Contaminants Max - (count of se	eds in total per half litr	e, unless otherwise stated)	
Foreign Grain	1500	Wheat, Cereal Rye, Triticale, Cultivated Oats, Rice	
Variation a	100	Wild Oats, Wild Radish Pods	
Variation b	100	Barley with Coloured Aleurone Layer (blue / black)	
Type 1 (individual seeds)	8	Colocynth, Jute, Long Head Poppy, Mexican Poppy, Field Poppy, Horned Poppy, Wild Poppy, New Zealand Spinach, Parthenium Weed (QLD only), Saffron Thistle	
Type 2	Nil	Castor Oil Plant, Coriander, Crow Garlic/ Wild Garlic, Darling Pea, Opium Poppy, Parthenium Weed (NSW/VIC/SA), Peanut seeds and pods, Ragweed, Rattlepods, Starburr, St. John's Wort	
Туре За	2	Bathurst Burr, Bellvine, Branched Broomrape, Bulls Head/Caltrop/Cats Head, Cape Tulip, Cottonseed, Dodder, Noogoora Burr, Thornapple	
Туре Зb	10	Vetch (Tare), Vetch (Commercial)	
Туре 3с	4 seeds / 1 pod	Heliotrope (Blue), Heliotrope (Common)	
Type 3d	1	Double Gees/Spiny Emex/Three Cornered Jack	
Туре 4	20	Bindweed (Field), Cutleaf Mignonette seeds, Darnel (Drake Seed), Hexham Scent/Meliot (only acceptable if no tainting odour is present), Hoary Cress, Mintweed, Nightshades, Paddy Melon, Skeleton Weed, Variegated Thistle	
Туре 5	40	Knapweed (Creeping/Russian), Sesbania Pea, Patterson's Curse/ Salvation Jane	
Туре 6	40	Columbus Grass, Johnson Grass	
Туре 7а	20	Adzuki Beans, Broad Beans, Chickpeas, Clover, Corn (Maize), Cowpea, Faba Beans, Lentils, Lupins, Peas (Field), Medic Pods, Safflower, Soybean, Sunflower and any other seeds or pods greater than 5mm in diameter including broad bean. Includes Onion Weed Pods regardless of size	
Туре 7b	300	6 row barley, Bindweed (Australian), Bindweed (Black), Brome Grass, Carrot Weed, Musk Weed, Onion Weed, Phalaris Glumes, Poverty Weed, Ryegrass on stalk, Sheep Weed, Sorghum Grain, Three Horn Bedstraw, Turnip Weed Pod and any other Foreign Seed not specified in Types 1-7(a), Foreign Grain, Variation (a or b) or in SFS	
Small Foreign Seeds (% by weight)	2.0	All Foreign Seeds not specified in Types 1-7(b), Foreign Gr b) that fall below the 2.20mm screen during the Screenings p	
Other Contaminants Max - (count per half litre, u	inless otherwise stated)	
Foreign Material (% by weight)	1.0	Other than already specified	
Cereal Smut / Cereal Ergot (entire load)	Nil	Includes Ball and Covered Smut, any Cereal Ergot	
Loose Smut (weight in grams)	0.1	Weight of all pieces per half litre	
Ryegrass Ergot (length in cm) Pickling Compounds or Artificial Colour (entire load)	0.5 Nil	Length of all pieces present aligned end on end Pickled grain or artificial colouring	
Chemicals Not Approved for Barley (entire load)	Nil	Residues of any chemical compound not approved for barley	
Stored Grain Insects & Pea Weevil – Live (entire load)	Nil	contravention of the labelled instructions or chemicals in exce All life stages	ess of the MRL
Insects – Large, Live or Dead	3	Includes Rutherglen bugs, ladybirds, grasshoppers/locusts, s wood bugs & pea weevil (dead only)	sitona weevils,
Insects – Small, Live or Dead	10	Includes all species of aphid, mites & stored grain insects (de	ead only)
Snails	4	Dead or alive	
Sand	50	Individual grains	
Earth	3	5mm max in diameter	
Stones (g per 2.5L)	4.0	Total weight of all Stones retained above the 2.2mm & 2.5m	m screen per 2.5L
Objectionable Material (entire load)	Nil	Presence of meat meal, blood meal, fish meal, poultry offal meal proteins. Stick/Stubble (>3cm in length &/or 1cm in diameter), gl. metal, animal excreta, animal carcasses, tainting agents or any o unacceptable contaminant, odour or taste	or other animal ass, concrete,

SECTION 4 VARIETAL CLASSIFICATION

Preferred Varieties 2020/21

The Barley Australia Preferred Variety List is updated annually by Barley Australia as a guide to industry on market preferred varieties. Barley varieties on the Preferred Variety List are determined by marketing companies who are members of Barley Australia and reflect those malting varieties which, in their opinion, are sought by purchasers of Australian malting barley.

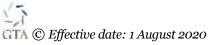
A new variety accreditation does not mean the variety will be a Preferred Variety until market demand is established:

- 'Domestic' is demand by domestic brewers for malting varieties.
- 'Export' is demand by export brewers for malting varieties.

The trade may purchase malting barleys for sale to domestic malthouses, or for export. Australian malthouses make malt for both domestic brewers and for export brewers.

It is recommended that growers of malting barley should contact their marketers of choice, Storage Company and consultant agronomists, prior to making any variety sowing decisions.

State / Variety	Domestic Demand	Export Demand	
Queensland			
Commander	Medium Medium		
Westminster	Medium	Medium	
Compass	Medium	Medium	
	New South Wales		
Baudin	-	Low	
Commander	Medium	Medium	
Compass	Medium	Medium	
La Trobe	-	High	
RGT Planet	Medium	Medium	
Spartacus CL	Medium	High	
Westminster	Medium	Medium	
Victoria			
Commander	Medium	Low	
Compass	Low	Low	
La Trobe	-	High	
RGT Planet	Medium	Medium	
Spartacus CL	High	High	
Westminster	High	High	
South Australia			
Compass	Medium	Medium	
RGT Planet	Medium	Medium	
Spartacus CL	High	High	
Westminster	Medium	Medium	
Western Australia*			
Bass	-	High	
Baudin	-	Low	
Flinders	-	Medium	
La Trobe	-	High	
RGT Planet	-	Medium	



State / Variety	Domestic Demand	Export Demand
Spartacus CL	-	Medium

*For further information please refer to the GIWA variety recommendations plan at <u>http://www.giwa.org.au/barley-council</u>

Variety – Food Barley	Demand
Hindmarsh	Low

Accredited Varieties

The varieties listed below have been accredited by Barley Australia as malting barleys following established evaluation and testing procedures in association with the Malting and Brewing Industry Barley Technical Committee (MBIBTC) and Pilot Brewing Australia (PBA).

Australian barley growers are requested to consult the Barley Australia Preferred Varieties List to see varieties that are currently preferred by purchasers of Australian malting barley. Australian barley growers are also requested to contact their local consultants regarding information on varietal suitability to specific production regions.

Varieties are marked in the Notes column as "Outclassed" as other varieties have superior agronomics and/or malting characteristics. Whilst these Outclassed varieties remain as Accredited Malting Barleys, there is considered to be little demand or segregations provided for these varieties. It is the opinion of Barley Australia that these varieties are no longer marketable.

Where a load is delivered with a varietal mix that does not meet the minimum varietal purity of 95%, its maximum classification can only be Barley1 or Barley2 grade.

Note that varieties listed below may be governed by Plants Breeders Rights legislation:

Variety	Code	Comment
Admiral	2014	Outclassed*
Arapiles	1994	Outclassed*
Bass	2012	Good demand (limited to WA)
Baudin	2003	Outclassed*
Buloke	2008	Outclassed*
Commander	2009	Varied demand (see preferred varieties by state)
Compass	2018	Medium demand (see preferred varieties by state)
Dhow	2002	Outclassed*
Fairview	2011	Minor variety
Fitzroy	2005	Outclassed*
Flagship	2006	Outclassed*
Flinders	2015	Demand limited to WA
Gairdner	1998	Outclassed*
GrangeR	2013	Outclassed*
Grimmett	1982	Outclassed*
Hamelin	2004	Outclassed*
Henley	2013	NB: does not meet receival standards due to blue aleurone
La Trobe	2015	Good demand (see preferred varieties by state)
Macquarie	2014	Outclassed*

A. MALT Barley Accredited Varieties 2020/21:

Variety	Code	Comment
Navigator	2012	Outclassed*
RGT Planet	2019	Good demand (see preferred varieties by state)
Schooner	1983	Outclassed*
Scope CL	2013	Outclassed*
Sloop	1998	Outclassed*
Spartacus CL	2018	Good demand (see preferred varieties by state)
Stirling	1982	Outclassed*
Tallon	1992	Outclassed*
Vlamingh	2006	Outclassed*
Westminster	2013	Good demand (see preferred varieties by state)
Wimmera	2014	Outclassed*

* Outclassed means this variety has mostly been replaced by better yielding varieties.

B. FOOD Grade Barley Accredited Varieties 2020/21:

Hindmarsh

C. Barley1 or Barley2 Accredited Varieties 2020/21:

Capstan	Cowabbie	Dictator	Fathom
Finniss	Fitzgerald	Fleet	Galleon
Grout	Hannon	Henley	Kaputar
Keel	Lindwall	Litmus	Lockyer
Mackay	Maritime	Molloy	Mundah
Oxford	Roe	Rosalind	Shepherd
Skiff	Skipper	Topstart	Urambie
Yagan	Yambla	Yarra	Yerong
Wyalong			

Note:

1. Barley1/Barley2 Accredited Varieties include any two row variety with a White Aleurone Layer

SECTION 5 METHODS & PROCEDURES

5.1 Introduction

The following section details methods and procedures to be used for the assessment of various quality parameters as outlined in this Manual.

The methods outlined are either Reference Methods or Field Assessment Methods. Field Assessment Methods are included as a guide to industry where Reference Methods may not be able to be implemented. Note that Field Assessment Methods must equate to the Reference Method for the applicable test method.

In all instances of disputes, test results produced by trade-certified equipment take precedence over non-trade certified equipment and methods. Where the dispute involves only non-trade certified equipment or test methods, the reference method takes precedence over the field assessment method.

Depending on the test to be conducted, variations may exist due to equipment used.

Procedures outlined are a guide for industry. Industry is free to develop their own Operational Procedures for each test and activity based on their own circumstances. At all times industry use of apparatus outlined in this Standard must comply with the manufacturers' recommendations for occupational health and safety and training.

5.2 Sampling

5.2.1 Definitions

This is the standard procedure used to draw a sample of the commodity from a bulk unit tendered for delivery to enable tests to be conducted on the commodity for the purposes of determining its quality.

- A <u>primary sample</u> is an individual probed sample taken from the lot presented for sampling
- A <u>composite sample</u> is the combined primary samples taken from the lot to be sampled, and is representative of the entire lot
- A <u>sub sample</u> is the sample taken from the mixed composite sample for the purposes of conducting quality tests, and is representative of the entire lot

5.2.2 Scope

Barley is traded on the basis of quality tests conducted on lots of barley presented for sale or delivery to end users. Obtaining representative samples is critical to ensuring test results reflect the true quality of these lots.

This procedure is applicable to all cereal grains, pulses and oilseeds.

5.2.3 Apparatus

- Manual sampling probe (double tube compartment probe, one inside the other, equipped with spiralled ports that open sequentially from bottom to top).
- Vacuum or pneumatic probe (an alternative to the manual sampling probe and consisting of a hand held or remotely controlled probe which retrieves grain through the use of a vacuum or other air movement system).
- Mixing bucket (including other associated equipment such as mini-auger suitable for mixing sample, optional).
- Sample dividing apparatus (optional).

5.2.4 Reagents

Not Applicable.

5.2.5 Procedure

Sample Collection guidelines for collecting a representative sample

- The surface of the grain should be fully exposed prior to sampling to allow for effective visual inspection. At this point, the load should be scanned for any defects or contaminants.
- The probe to be used should be of a sufficient length in order to obtain a sample from as close as possible to the bottom of truck.

- A primary sample must be drawn for assessment by thrusting the sampling probe as vertically and as deep as possible into the load.
- At least one probe must be taken from the front, middle and rear of each bulk unit.
- If more than one unit is delivered, samples must be drawn from each bulk unit as described above.
- If the bulk units are of visibly different quality, or if required at the Receival Agents discretion, different samples and grade classification may be undertaken for each separate bulk unit.
- If the declared varietal composition or paddock where the grain was grown is different for each unit tendered for delivery, or more than one variety is commingled in each delivery unit, then a separate assessment of each unit must be conducted.
- Each primary (probed) sample must consist of at least one litre of grain.
- A composite sample from each load tendered for delivery shall consist of the following minimum quantities and number of probes:

Load Size	Sample Size (minimum)
10 tonnes or less	3 litres
Over 10 tonnes up to 20 tonnes	4 litres
Over 20 tonnes up to 30 tonnes	5 litres
Over 30 tonnes up to 40 tonnes	6 litres
Over 40 tonnes up to 50 tonnes	7 litres
Over 50 tonnes up to 60 tonnes	8 litres
Over 60 tonnes up to 70 tonnes	9 litres
Over 70 tonnes up to 80 tonnes	10 litres

Note – in the above table the sample size reflects the number of probe samples. For example, 4 litres equates to 4 probe samples

Sample Mixing

- The primary samples in each probe must be collected together and thoroughly mixed in a suitable container using a mechanical device where appropriate, to form the composite sample.
- Sub samples should be drawn from the composite sample either by hand or through the use of a suitable sample dividing apparatus.

Sample Analysis

- The sub sample should then be analysed for all of the quality parameters specified in these Standards or in the Receival Agent's agreement with the buyer concerned if different from these Standards.
- Results should be entered on the Receival Agents sample receipt.

5.2.6 References

Sampling of Barley and other Grains - AACC Method 64-70A

5.3 Moisture Assessment of Cereals - Fan Forced Oven Reference Method

5.3.1 Definitions

This is the fan forced reference method specified in National Measurement Institute legislation to be used to determine the moisture content of grain samples as loss in weight when subjected to heating.

5.3.2 Scope

This is applicable to all cereals when being tested for moisture content under laboratory conditions.

5.3.3 Apparatus

- Laboratory Mill
- Forced Draft Oven capable of being maintained at 130°C +/- 1°C
- Aluminium moisture dishes, 50 55 by 15 20mm with tight fitting covers
- Desiccator
- Electronic balance capable of weighing up to 100g to 4 decimal places
- 5.3.4 Reagents

Not applicable

- 5.3.5 Procedure
 - Grind a 30-40g whole grain sample in a suitable mill (Perten 3303, Tecator, Cemotec or similar). Sample to be "as is".
 - Mix thoroughly and transfer 2 to 3g portions to each of 2 or more tared moisture dishes
 - Cover and weight the dishes immediately
 - Subtract tare weights and record weight of sample
 - Clean mill between samples
 - Uncover the dishes and place them in pre heated oven (130°C) and place covers under the dishes. Evenly distribute the dishes within the oven
 - Close oven door and allow temperature to stabilise and then heat for exactly 60 minutes
 - Remove the dishes, quickly replace the lids and place in the desiccator
 - Weigh the dishes after they reach room temperature
 - Determine loss in weight as moisture as per the following equation:

% Moisture = $\frac{Wtp - (Wdry - Wdish)}{Wtp}$ X 100

Where

Wtp is the weight of the test portion before oven drying Wdry is the weight of the dish, lid and test portion after oven drying Wdish is the weight of the empty oven moisture dish and lid

Report result to the nearest 0.1%.

If duplicates differ by more than 0.2%, repeat the determination, otherwise, report the average of the duplicates.

5.3.6 References

Moisture – Air Oven Methods – AACC Method 44-15.02.

NMI M 8 Pattern Approval Specifications for Protein Measuring Instruments for Grain

NMI V10 Uniform Test Procedures for the Verification, Certification and In Service Inspection of Protein Instruments for Grain

5.4 Moisture Assessment of Cereals – Brabender Oven Reference Method

5.4.1 Definitions

This is the Brabender Oven reference method used to determine the moisture content of grain samples as loss in weight when subjected to heating.

5.4.2 Scope

This is applicable to all cereals when being tested for moisture content.

- 5.4.3 Apparatus
 - Mill A low moisture loss mill must be used as significant levels of heat can be generated. The mill of choice is the Falling Number 3303 mill (a Wiley - using a 20 mesh screen). The Falling Number Mill 3303 is used with the setting – Barley – 0.
 - Electronic balance accuracy = 0.001g (or better)
 - Aluminium dishes these dishes must be kept clean and weigh 11.500 + 0.005g
 - Vial with well sealing screw to lid. Currently a small yellow top polyethylene container with polypropylene lid is used. Samples must be prepared and used within 24hrs.
- 5.4.4 Reagents

Not Applicable

- 5.4.5 Procedure
 - Grind approximately 50g of sample in accordance with relevant mill manual. Mix sample well and replace into original sample vial tightly sealing the lid. Sample must be prepared and used on the same day or prepared on the evening before.
 - Make sure the dishes are clean and are resting on a clean surface (wipe with tissue). Tare the first dish and also subsequent dishes used but note the weight before taring if weight varies from 11.500 or tare varies by +/- 0.010g from tare. Recheck weight of dish to ensure within 11.500 +/- 0.005g. Dishes must also be checked before and after the season to ensure they are correct.
 - Weigh out accurately 10.000 +/- 0.001g of the ground sample into an Aluminium dish. Then shake dish to obtain an even layer of sample.
 - Take the weighed samples and place into the oven which has been previously switched on and heated to 130 °C. Place the dishes in the oven noting the number of the dish and its position number (1 through 9). There are ten positions in the oven (the tenth place is taken up by an empty dish for calibration purposes).
 - When the oven has been loaded note the time or set a countdown timer to 60 minutes once the required temperature is reached. Usually for 130°C the oven takes 10 15 minutes to reach the required temperature.

- When one hour has elapsed, standardise the instrument by selecting the empty dish and placing 9g in weights in the small platform between the 3 prongs on the balance and adjust the scale to 10.0 with the standard swinging freely. Moisture can then be read off for each sample in turn.
- Read the samples in the dishes consecutively recording results in the relevant worksheet.

NOTE:

- When switching the oven on make sure that the Brabender oven is level (use bubble level).
- All results are a direct reading of % w/w water.
- The minimum heating time must be adhered to (1 hour) but heating over the hour will not affect the results (up to 2 hours).
- If only a few grams of sample are available see the manufacturers hand book for the technique to be adopted.
- The weight of Aluminium dishes is to be checked at 6 monthly intervals to ensure they are within 11.500 +/-0.005g. If they are underweight they are to be discarded and replacements purchased. Do not add weight to the dish i.e. solder etc. as this will breakdown over time or fall off. If they are overweight they may be cleaned with warm water and neutral detergent. Under no circumstances use abrasive or corrosive chemicals as this will lead to the dish being underweight.
- 5.4.6 References

Moisture – Air Oven Methods – AACC Method 44-15.02

NMI M 8 Pattern Approval Specifications for Protein Measuring Instruments for Grain

NMI V10 Uniform Test Procedures for the Verification, Certification and In Service Inspection of Protein Instruments for Grain

5.5 Moisture Assessment of Cereals - NIR

5.5.1 Definitions

This describes the NIR method for determination of moisture in cereal grains.

5.5.2 Scope

This procedure is applicable to all cereal grains.

5.5.3 Reagents

Not applicable.

5.5.4 Apparatus

NIR instrument approved for use for trade purposes under the conditions currently being developed by the National Measurement Institute.

5.5.5 Method

Sample to be "as is".

Individual manufacturer instructions and procedures should be followed for operation and maintenance of NIR instruments used to determine grain moisture.

Report result to the nearest 0.1%.

5.5.6 References

NMI M 8 Pattern Approval Specifications for Protein Measuring Instruments for Grain

NMI V10 Uniform Test Procedures for the Verification, Certification and In Service Inspection of Protein Instruments for Grain

5.6 Protein Assessment of Cereals – Dumas Reference Method

5.6.1 Definitions

This is the Dumas reference method used to determine the crude protein content of cereal grains. Samples are incinerated in an oxygen rich atmosphere to produce oxides of nitrogen which are catalytically reduced to molecular nitrogen. Interfering combustion products are removed by selective absorption. Nitrogen concentration is then measured by a thermal conductivity detector calibrated against a standard of known nitrogen content. Protein is then calculated from nitrogen content using a known factor for each product.

5.6.2 Scope

This method is applicable to all cereal grains.

- 5.6.3 Apparatus
 - Combustion nitrogen analyser consisting of a furnace capable of maintaining minimum operating temperature of 950° C for pyrolysis of the sample in pure oxygen, an isolating system capable of isolating liberated nitrogen gas from other combustion products for subsequent measurement by thermal conductivity detector, a device for converting NO_x products to nitrogen or measuring NO₂, and a detector system capable of interpreting detector response as percent N.
 - Grinder or mill that produces ground material with particle size \leq 0.8mm and with minimal heat generation.
 - Analytical balance accurate to at least 0.0005g.
- 5.6.4 Reagents
 - Gases carrier gas (usually helium), pure (99.9%) oxygen, compressed air (used to drive component parts of the analyser)
 - Reference calibration standard TRIS high purity (hydroxymethyl) aminomethane or Nicotinic acid
- 5.6.5 Procedure
 - Follow procedures to set up the analyser and operating gas systems as specified by the manufacturer. Perform the necessary adjustments for gas flows and pressures, combustion temperatures and times and start up equilibrium times to ensure optimal analysis conditions for the type of sample to be analysed.
 - Calibrate the instrument by following the manufacturer's guidelines using the appropriate calibration standard. The calibration should be cross checked against a second high purity standard Nicotinic Acid or EDTA. Blanks, as stipulated by the manufacturer, should be run prior to analysis to establish the baseline. These should include consideration of an atmospheric blanks factor or a sample blank similar to samples under test.
 - Grind an amount of sample sufficient to represent the original material, and to perform a number of nitrogen determinations as required. Sample to be "as is".

- Weigh accurately to 0.001g an amount of ground sample, as recommended by the manufacturer, into the appropriate sample capsule and place the sample into the instrument for analysis.
- If presenting the sample to the instrument in a pellet form, adjustments may be required to burn temperatures, times and blanks to compensate for the absence of a sample capsule.
- Blank and standard control/check samples should be repeated periodically (as a guide every 10 samples) during each analytical run to monitor any drift. Standard drift corrections and recalculation of samples should be made after analysis if the drift exceeds specification.
- Calculation of nitrogen content is usually performed automatically by the instrument data processing system or associated software.
- Results should be expressed as percent (%) nitrogen to two decimal places. For conversion to protein content "as is" multiply barley nitrogen by 6.25%. Convert protein content to a 0% moisture basis for barley for the nitrogen/protein values where necessary. Report result to the nearest 0.1%.
- Analysis should be repeated if the difference between duplicate test results exceed the respective repeatability values (r) shown in the following table:

Grain	Mean % N	Repeatability		Reproducibility	
		r	RSD _r %	R	RSD _r %
Barley	1.85	0.06	1.22	0.11	2.09
Barley malt	1.49	0.04	0.99	0.08	1.97
Sorghum	1.47	0.05	1.15	0.07	1.69
Wheat durum	2.09	0.04	0.64	0.08	1.32
Wheat*	1.97	0.03	0.61	0.09	1.69
Wheat APH	2.54	0.03	0.46	0.08	1.15
Wheat flour	2.03	0.03	0.46	0.09	1.56

* Wheat other than the type specified in the above table

- Suitable fineness of grind gives a relative standard deviation (RSD) of $\leq 2.0\%$ for ten successive determinations of nitrogen in ground test material. A larger RSD indicates the need for a finer grind or a larger analytical test weight, assuming that the instrument has been properly set up.
- For each batch the accuracy of the system is demonstrated by making ten successive determinations of nitrogen in nicotinic acid or tryptophan (different materials from calibration standard). Means of determinations must be $\leq \pm 0.15$ of respective theoretical values with standard deviation ≤ 0.15 . Failure to achieve these values indicates the need for recalibration or optimisation of instrument settings.
- Accuracy checks should be carried out (1) On instrument installation and reinstallation following repairs and service; (2) When a new batch of working reference material is used; (3) After experiencing problems in instrument set up.

5.6.6 References

- Crude Protein Reference Method AACC Method 46-30
- Dumas Total Nitrogen Determination CCD Method 02-03, RACI
- Dumas Combustion Total Nitrogen Determination (Reference Method) Annex A -National Measurement Institute Document M8
- Sweeney, R.A. (1989). JAOAC 72: 770
- NMI M 8 Pattern Approval Specifications for Protein Measuring Instruments for Grain
- NMI V10 Uniform Test Procedures for the Verification, Certification and In Service Inspection of Protein Instruments for Grain

5.7 Protein Assessment of Cereals - NIR

5.7.1 Definition

This describes the NIR method for determination of protein in cereal grains.

5.7.2 Scope

This procedure is applicable to all cereal grains.

5.7.3 Reagents

Not applicable.

5.7.4 Apparatus

NIR instrument approved by the National Measurement Institute for use for trade purposes under the conditions stipulated in NMI V10 (Uniform Test Procedures for the Verification, Certification and In Service Inspection of Protein Instruments for Grain), and NMI M8 (Pattern Approval Specifications for Protein Measuring Instruments for Grain).

5.7.5 Method

Sample to be "as is".

Individual manufacturer instructions and procedures should be followed for operation and maintenance of NIR instruments used to determine grain protein.

Report result to the nearest 0.1%.

5.7.6 References

NMI M 8 Pattern Approval Specifications for Protein Measuring Instruments for Grain

NMI V10 Uniform Test Procedures for the Verification, Certification and In Service Inspection of Protein Instruments for Grain

5.8 Test Weight Assessment - Schopper Chondrometer Reference Method

5.8.1 Definitions

The Schopper Chondrometer is used for the measurement of Grain Density (Density is also known as "Bushel Weight", "Test Weight" or "Hectolitre Weight").

5.8.2 Scope

This method is applicable to all cereal grains.

- 5.8.3 Apparatus
 - 1L Schopper Calibrated Chondrometer
 - 2 decimal place balance
 - Plastic bowl
- 5.8.4 Reagents

Not applicable

5.8.5 Procedure



- Secure bottom half of cylinder A to base plate on the chondrometer box.
- Ensure the sliding divider C is in the slot on cylinder A.
- Place weight D on top of sliding divider.
- Secure top half of cylinder B to the bottom half A.
- Ensure the slider is closed and pour grain in the cylinder at a constant rate until full to the top.
- Pull the sliding divider out and the weight will move down, drawing the grain down with it (you will hear it moving down).
- Once the weight D is at the bottom, replace the sliding divider back in the slot.

- Carefully tip the cylinder upside down and tip out all the grain remaining above the divider. Make sure to catch the weight D as it drops down.
- Place a plastic container on the electric balance and tare to read zero.
- Remove the blade from the chondrometer and tip the measured litre of grain into the plastic container and weigh.
- The weight is in grams and needs to be multiplied by 0.1 (divided by 10) to obtain a density in kg/hl.
- Always undertake analysis in duplicate and average results.
- Report the result to one (1) decimal place.

5.8.6 References

Test Weight Per Bushel - AACC Method 55-10

National Measurement Institute General Certificate of Approval No 4/10/0A

5.9 Test Weight Assessment – Franklin Mark 11 Chondrometer Reference Method

5.9.1 Definitions

This is the Franklin Mark 11 Chondrometer reference method to determine the density of cereal grains (otherwise known as the Test Weight) expressed as kilograms per hectolitre.

5.9.2 Scope

This method is applicable to all cereal grains.

- 5.9.3 Apparatus
 - Franklin Mark II Drop Weight Trade Certified chondrometer
 - Pre filling Cup
- 5.9.4 Reagents

Not applicable.

- 5.9.5 Procedure
 - Assemble the instrument together and place the calibration weight onto the top of the measuring cylinder.
 - Place the measuring cylinder with weight on the hook at the end of the measuring beam.
 - Calibrate the instrument by moving the sliding weight to the position corresponding to 40kg/hl on the measuring beam. The beam should balance equidistantly between the top and bottom of the square space at the other end of the beam.
 - If the beam is not balanced, turn the calibration screw at the other end of the beam until the correct setting is achieved.
 - Remove the calibration weight. The instrument is then calibrated.
 - Insert the cutter bar into the bottom measuring cylinder, and place the drop weight on top of the cutter bar.
 - Fit the top filling cylinder onto the measuring cylinder.
 - Fill the pre filling cup with grain. Sample to be "as is".
 - Steadily pour the grain from the pre filling cup with one hand into the top filling cylinder until it is full whilst holding both cylinders together.
 - Withdraw the cutter bar in a single swift motion.
 - Re-insert the cutter in the slit and push it through the grain with a single firm stroke.
 - Remove the top filling cylinder from the measuring cylinder and discard the grain remaining above the cutter, while holding the cutter in place.

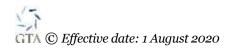
- Remove the cutter and suspend the measuring container from the measuring beam of the chondrometer.
- Adjust the sliding weight on the beam until the instrument is balanced.
- Read the test weight of the graduated balance beam at the point indicated by the sliding weight and record the result in kilograms per hectolitre.
- Report the result to one (1) decimal place.

5.9.6 References

Test Weight Per Bushel - AACC Method 55-10

ISO7971-2

National Measurement Institute General Certificate of Approval No 4/10/0A



5.10 Test Weight Assessment – Kern 222 Chondrometer Reference Method

5.10.1 Definitions

This is the Kern 222 Trade Certified Chondrometer reference method to determine the density of cereal grains (otherwise known as the test weight) expressed as kilograms per hectolitre.

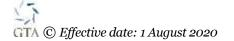
5.10.2 Scope

This method is applicable to all cereal grains.

- 5.10.3 Apparatus
 - Kern 222 Trade Certified Chondrometer with valid Regulation 13 certificate.
 - Electronic balance 0.01g resolution.
- 5.10.4 Reagents

Not applicable

- 5.10.5 Procedure
 - Assemble the measuring container with the grain cutter inserted in the slit. Place the brass piston on top of the cutter blade. Connect the filling hopper securely on the top of the measuring container.
 - Fill the pre-filling cup with grain. Grain sample to be "as is".
 - Empty the pre-filling cup out onto a large sample tray and manually remove any foreign material e.g. whiteheads, straw, barley, lupins, sticks stones etc.
 - Pour the remaining grain from the sample tray back into the pre-filling cup. Ensure that the pre filler cup is filled up to or above the internal filling line/groove.
 - Steadily pour the grain from the pre-filling cup into the filling hopper until the filling hopper is full.
 - Grasp the measuring container firmly with one hand and with the other hand withdraw the cutter in a single swift motion.
 - Re-insert the grain cutter in the slit and push it through the grain with a single firm stroke.
 - Remove the filling hopper from the measuring container and discard the grain remaining above the cutter, while holding the cutter in place.
 - Remove the cutter and return the base bucket to an upright position and then withdraw the cutter.
 - Place the Steel Bowl onto the balance and press the T (Tare) button, ensure Zeros are displayed.
 - Pour the grain from the bucket into the steel bowl.



- The weight in grams will appear on the display of the balance. This figure is referred to as the weight in grams per litre.
- All numerical results are to be written down to two decimal places.

5.10.6 References

ISO Method 7971-2

National Measurement Institute General Certificate of Approval No 4/10/0A

5.11 Unmillable Material Assessment (Screenings) – Reference Method

5.11.1 Definitions

This is the reference method used to determine the percentage by weight of Unmillable Material Below the Screen (Screenings), including Small Foreign Seeds.

5.11.2 Scope

This method is applicable to barley.

5.11.3 Apparatus

Agtator Shaking Device

Combination of two screens – top 2.50mm top screen and 2.20mm bottom screen with the following specifications:

- 300mm diameter discs x 0.9mm stainless steel, perforated with 25.40mm x 2.20mm slots, hit and miss on ends with 4.77mm end bar and 2.0mm side bar.
- 300mm diameter discs x 0.9mm stainless steel, perforated with 25.40mm x 2.50mm slots, hit and miss on ends with 4.77mm end bar and 2.0mm side bar.
- 2.20mm slot width as assessed by an Engineers Pin Gauge is to be 2.20 mm \pm 0.01 mm. Pin Gauge, being 2.21mm and 2.19, needs to have a valid Regulation 13 certificate.
- 2.50mm slot width as assessed by an Engineers Pin Gauge is to be 2.50 mm \pm 0.01 mm. Pin Gauge, being 2.51mm and 2.49, needs to have a valid Regulation 13 certificate.
- Compliance testing shall be undertaken by randomly selecting 74 slots and measuring using the above Gauge. 0 to 25 slots is an acceptable failure rate. Refer to separate procedure.

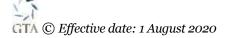
Analytical balance accurate to at least 0.01g

5.11.4 Reagents

Not applicable.

5.11.5 Procedure

- Obtain a certified half litre sample of grain. Sample to be "as is".
- Place the barley screens on top of the Agtator platform with the slots aligned toward the front of the Agtator. Ensure the barley screen is clean, smooth, dry and free of grain residues in the slots.
- Ensure the Agtator is set to perform 40 to and fro movements over a period of approximately 68 seconds.
- Pour the half litre of grain in one movement onto the screen surface. No additional movement or spreading of the sample over the screen is to occur.
- Turn on the Agtator and allow it to run until the 40 movements have been completed.



- Gently remove the screens and pan from the Agtator and detach the screens from the pan.
- Calculate Screenings percentage Weigh the contents of the pan on an appropriate top pan balance and calculate the percentage as follows:

Screenings by wt (%) = <u>Screenings Weight</u> X 100 Total Weight

• Calculate small foreign seeds percentage - Separate any Small Foreign Seeds (SFS) as listed in the Definitions Section of these Standards from the Screenings fraction and weigh these separately.

SFS by wt (%) = $\frac{SFS Weight}{Total Weight}$ X 100

• Report all results to the nearest 0.1%.

5.11.6 References

Go - No go gauge with Regulation 13 certificate.

5.12 Retention – Reference Method

5.12.1 Definitions

This is the reference method used to determine grain retained above the 2.50mm screen, referred to as Retention.

5.12.2 Scope

This method is applicable to barley.

5.12.3 Apparatus

Agtator Shaking Device

Combination of two screens – top 2.50mm top screen and 2.20mm bottom screen with the following specifications:

- 300mm diameter discs x 0.9mm stainless steel, perforated with 25.40mm x 2.50mm slots, hit and miss on ends with 4.77mm end bar and 2.0mm side bar.
- 300mm diameter discs x 0.9mm stainless steel, perforated with 25.40mm x 2.20mm slots, hit and miss on ends with 4.77mm end bar and 2.0mm side bar.
- 2.50mm slot width as assessed by an Engineers Pin Gauge is to be 2.50 mm \pm 0.01 mm. Pin Gauge, being 2.51mm and 2.49, needs to have a valid Regulation 13 certificate.
- 2.20mm slot width as assessed by an Engineers Pin Gauge is to be 2.20 mm \pm 0.01 mm. Pin Gauge, being 2.21mm and 2.19, needs to have a valid Regulation 13 certificate.
- Compliance testing shall be undertaken by randomly selecting 74 slots and measuring using the above Gauge. 0 to 25 slots is an acceptable failure rate. Refer to separate procedure.

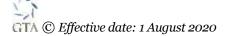
Analytical balance accurate to at least 0.01g

5.12.4 Reagents

Not applicable.

5.12.5 Procedure

- Obtain a certified half litre sample of grain. Sample to be "as is".
- Place the barley screens on top of the Agtator platform with the slots aligned toward the front of the Agtator. Ensure the barley screen is clean, smooth, dry and free of grain residues in the slots.
- Ensure the Agtator is set to perform 40 to and fro movements over a period of approximately 68 seconds.
- Pour the half litre of grain in one movement onto the screen surface. No additional movement or spreading of the sample over the screen is to occur.
- Turn on the Agtator and allow it to run until the 40 movements have been completed.



- Gently remove the screens and pan from the Agtator and detach the screens from the pan.
- Calculate Retention percentage Weigh the grain remaining above the 2.50mm screen on an appropriate top pan balance and calculate the percentage as follows:

Retention by wt (%) = $\underline{\text{Grain above the 2.50mm screen}}$ X 100 Total Weight

• Report all results to the nearest 0.1%.

5.12.6 References

Go - No go gauge with Regulation 13 certificate.

5.13 Falling Number – Reference Method

5.13.1 Definitions

This is the reference method for determination of Falling Number and is based on the unique ability of alpha amylase to liquefy a starch gel. Strength of the enzyme is measured by Falling Number defined as the time in seconds required to stir plus the time it takes to allow the stirrer to fall a measured distance through a hot aqueous gel undergoing liquefaction.

The Falling Number test is an alternative to the Rapid Visco Analyser (RVA).

Both the Falling Number and RVA results over-ride the visual assessment of Shot and/or Sprouted.

5.13.2 Scope

This method is applicable to barley.

5.13.3 Apparatus

Falling Number apparatus, including standardised precision viscometer tubes with close tolerances, inside diameter \pm 0.02mm outside diameter \pm 0.3mm length \pm 0.3mm.

Thermometer, calibrated in 0.1°C, and certified to \pm 0.3°C.

Sample Mill. Must produce meal with particle size distribution as follows; <500 μ m, 0-10%; >210 but <500 μ m, 25-40%; <210 μ m, 75-50%. The recommended instrument has a 0.8mm sieve.

Automatic Pipette should be capable of delivering 25 ± 0.3 ml.

Analytical balance accurate to at least 0.01g

5.13.4 Reagents

Distilled water

5.13.5 Method

- Start the Falling Number instrument by following the manufacturer's instructions. Ensure the bath is filled with distilled water and the instrument has reached full operating temperature before being used.
- Grind a minimum 250g sample of whole grain using the designated mill. Sample to be "as is".
- Weigh 7.00 g of meal into a dry falling number tube. There is no requirement to adjust the weight of meal based on the elevation where the test occurs or the moisture content of the barley.
- Add 25 ml of distilled water from the automatic dispenser. Insert a rubber stopper into the top of the tube and shake tube in an upright position 20-30 times (up and down) or more if necessary) until mixed. Make sure all flour is suspended by upending. Alternatively the unit may shake the tubes.

- Use the viscometer stirrer to scrape down the slurry coating the upper part of the tube, and scrape all slurry from the stopper.
- Place the tube and the viscometer stirrer into the water bath within 30 to 60 seconds after mixing. Start the Falling Number apparatus immediately afterward.
- At the conclusion of the test, record the time in seconds.
- Remove the tube and appropriately clean the stirrer, tube and stopper using cold water and brush. Distilled water may assist removal of all traces of the starch gel material. Clean the mill of all residues retained from the sample.
- Report the Falling Number value to the nearest second.
- 5.13.6 References

Falling Number Determination – AACC Method 56-81B

5.14 Rapid Visco Analyser – Reference Method

5.14.1 Definitions

This is the reference method for determination of Rapid Visco Analyser (RVA) units and is based on the unique ability of alpha amylase to liquefy a starch gel. Strength of the enzyme is measured by RVA units defined as the time in seconds required to stir plus the time it takes to allow the stirrer to fall a measured distance through a hot aqueous gel undergoing liquefaction.

The RVA test is an alternative to the Falling Number.

Both the RVA and Falling Number results over-ride the visual assessment of Shot and/or Sprouted.

5.14.2 Scope

This method is applicable to barley.

5.14.3 Apparatus

Rapid $\rm Visco^{\rm TM}$ Analyser apparatus, including one use RVA cups and paddles, as supplied by the manufacturer.

Sample Mill. Must produce meal with particle size distribution as follows; <500 μ m, 0-10%; >210 but <500 μ m, 25-40%; <210 μ m, 75-50%. The recommended instrument has a 0.8mm sieve.

Automatic Pipette should be capable of delivering 25 ± 0.3 ml.

Analytical balance accurate to at least 0.01g

5.14.4 Reagents

Distilled water

- 5.14.5 Method
 - Start the RVA instrument by following the manufacturer's instructions. Ensure the instrument has reached full operating temperature before being used.
 - Grind a minimum 300g sample of whole grain using the designated mill. Sample to be "as is".
 - NOTE: the RVA will read "___" until it reaches the measuring temperature.
 - Measure 25.0 +/- 0.1 ml water (distilled or deionised) from the dispensette into a new canister.
 - Accurately weigh 4.00g (+/- 0.01g) of ground grain into a weighing vessel.
 - Transfer the entire weighed sample onto the water surface in the canister (not the other way around). The sample should not be added to the water until just before the test occurs otherwise erroneous results may occur.

- Place the paddle into the canister and vigorously jog the blade through the sample up and down 10 times. Repeat the jogging action if any lumps remain on the water surface or adhere to the paddle.
- Place the paddle into the canister and firmly insert the paddle into the RVA paddle coupling on the instrument.
- NOTE: The paddle must be fully inserted into the coupling (firmly squeeze the front of the paddle against the back of the coupling) for proper functioning of the instrument.
- Make sure that the paddle turns freely in the canister and does not rub against the sides. If the paddle rubs it will give a higher than expected result.
- Initiate the measurement cycle by firmly depressing the blue motor tower of the instrument and immediately releasing it.
- On completion of the test, the tower will raise and the Stirring Number will be displayed at the front of the instrument. Record the Stirring number.
- NOTE: The instrument will display time in seconds for the duration of the three-minute test and then display the Stirring Number at the completion of the test.
- Remove the canister with the insulating glove or tongs and discard.
- CAUTION: the sample canister is hot at the end of the test.

5.14.6 References

American Association of Cereal Chemists Method – Weather Damage in grain: AACC 22-08, ICC 161 and Royal Australian Chemical Institute Method - RACI 05-05

5.15 Germinative Energy – Reference Method

5.15.1 Definitions

This is the reference method for determination of the percentage of grains which can be expected to germinate fully if the sample is malted at the time of the test.

5.15.2 Scope

This method is applicable to barley.

5.15.3 Apparatus

Petri dishes, 90mm Filter paper, white Whatman No.1, 85mm Pipette 4 ml and 8 ml Flat tray Cellotape Incubation chamber or germination cabinet (if available)

5.15.4 Reagents

Distilled water

5.15.5 Method

- Place two filter papers in the bottom of the petri dish and add precisely 4 ml of distilled water.
- Count 100 whole barley grains from the sample and place them on the paper so that each makes good contact.
- Cover the petri dish with its lid and ensure that loss of moisture is prevented by making a good seal using cellotape or other measure.
- Place the petri dish on a tray in a dark germination cabinet or incubator set at 19°C or on the surface of a bench under similar temperature and lighting conditions. It is important that the petri dish or any tray it sits on is flat.
- At intervals of 24 hours and 48 hours from the beginning of the test, remove corns.
- Count the remaining barley grains that have not chitted after 72 hours.
- % Germinative Energy is calculated using the following formula = (100 remaining unchitted grains).
- Report the results as a % rounded to the nearest whole number.

5.15.6 References

IOB Methods of Analysis – 1.7 Germinative Energy of Barley (BRF Method) (EM) Issued January 1997.

5.16 Germinative Capacity Rapid Staining Method – Reference Method

5.16.1 Definitions

This is the reference method for determination of the percentage of living grains in a sample of barley using rapid staining.

5.16.2 Scope

This method is applicable to barley.

5.16.3 Apparatus

Scalpel or other apparatus for accurately sectioning grains longitudinally

Test tubes

Filter pump or source of air suction

Magnifying glass

5.16.4 Reagents

Distilled water

2,3,5-triphenyl tetrazolium chloride solution (10g/l). Follow the manufacturer's instructions on dilution. Store the solution in a dark bottle to exclude light.

5.16.5 Method

- Separate 100 barley grains. Exclude any foreign material and broken grains.
- Cut the grain longitudinally to bisect the embryo, discarding one set of half corns.
- Place the remaining half corns in a test tube and cover with the tetrazolium solution at room temperature.
- Evacuate the tube to below 200mm Hg for 3 to 4 minutes and re-introduce air to force the solution into the grains.
- Maintain the test tubes at 40°C for 30 minutes in a water bath.
- Drain the grains.
- Spread the grains on moist filter paper and examine using magnification.
- Classify the grains into:
 - Completely coloured which are healthy living germs (X)
 - These which are damaged but sufficiently intact to germinate as a minimum the shoot and scutellum together with a little of the tissue between the shoot and root are stained (Y)
 - Unstained germs or those less stained than the minimum described in Y above

- Calculate the germinative capacity using the following formula: Germinative Capacity (%) = X +Y
- Report the results as a % rounded to the nearest whole number and state the method used in brackets e.g. GC = x% (stain)

5.16.6 References

IOB Methods of Analysis – 1.6 Germinative Capacity of Barley: Rapid Staining Method (EM) Issued January 1997.

5.17 Defective Grains Assessment – Reference Method

5.17.1 Definitions

This describes the method of assessment of deliveries of barley for the various types of defective grains described in these barley Standards. The various defective grain types and their assessment methods are described in this method as follows:

Count per 100 grains	Count per half litre	% by weight 100 grams	
Shot*	Insect Damaged	Broken	
Sprouted*	Pink Fungal Staining		
Dark Tipped			
Field Fungi			
Skinnings	Count per half litre, grains remaining above the 2.2mm		
	screen		
Cleaved	Severely Damaged		
Distorted			
Dry Green or Sappy			

* For Shot and/or Sprouted grain, GTA Standards specify both a Rapid Visco Analyser (RVA) minimum and a Falling Number minimum. The RVA test is an alternative to the Falling Number. Both the RVA and Falling Number results over-ride the visual assessment of Shot and/or Sprouted. Refer to the Falling Number Reference Method or the Rapid Visco Analyser Reference Method, as applicable.

5.17.2 Scope

This method is applicable for all deliveries of barley.

5.17.3 Apparatus

- Visual Recognition Standards, with the following photographic standards being recognised by GTA:
 - Visual Recognition Standards Guide for Grain Commodity Sampling and Assessment Issued August 2020, GTA

A 100 grain tray or mechanism capable of holding 100 grains

Analytical balance accurate to at least 0.1g

5.17.4 Reagents

Not applicable

- 5.17.5 Method
 - Sample to be "as is".

- For nil tolerance defects, the tolerance (rejection of the load) can apply if the defect is detected at any stage of the delivery or testing process, including in the truckload before sampling, in the probe sample, in the entire half litre sample or during discharge into the receival hopper after assessment.
- Grain should be examined for defects under conditions of good lighting. Instruments of magnification may be used to assist the determination of the level of visually defective grains present in the sample.
- For those defects with a tolerance based on the count in a 100 grain sample, a small sub sample should be drawn from the Grower Load Composite sample and placed on the 100 grain tray. Surplus grain should be removed from the tray when all 100 holes have been filled. Count the number of grains for the defect in question.
- For those defects with a tolerance based on the number of grains in a half litre sample (Insect Damaged, Pink Fungal Staining), the entire half litre sample is to be assessed. Count the number of grains for the defect in question.
- The assessment of Severely Damaged shall be done on the entire sample remaining above the 2.2mm screen.
- For those defects with a tolerance based on % by weight in a 100 gram sample (Broken), a representative 100 gram sub sample should be drawn from the Grower Load Composite sample. Remove all Broken grain from the 100 gram sample and weigh.
 - Each grain should be examined to determine if it is classified as defective. An individual kernel may only have one defect, being the defect type with the tightest tolerance in the standard. There is unlimited time for the assessment of Defective Grains.
 - The presence and level of defective grains can be assessed with the assistance of the GTA Approved photographic standards (Visual Recognition Standards Guide) listed in Section 6 or Approved objective measurement instruments where appropriate (refer for example Falling Number or Rapid Visco Analyser Reference Methods in Section 5).
- Report results as follows:

Percentage by count in 100 grains – nearest 1% Count per half litre – nearest whole number Percentage by wt in 100 grams – nearest 0.1%

5.17.6 References

Visual Recognition Standards Guide for Grain Commodity Sampling and Assessment – Issued August 2020, GTA.

5.18 Contaminants Assessment – Reference Method

5.18.1 Definitions

This describes the method of assessment of deliveries of barley for the various types of Contaminants described in these barley Standards. The various contaminant types and their assessment methods are described in this method as follows:

Length in cm per half litre	Count per half litre	% by Count	Weight in grams per half litre	Weight in grams per 2.5 litres	% by weight in half litre	Count per entire load
Ryegrass Ergot	All Weed Seed Types except 2 and 6*	Varietal Purity	Loose Smut	Stones (total above the 2.2mm & 2.5mm screen)	Small Foreign Seeds	Type 2 weed seeds
	Coloured Aleurone Layer*				Foreign Material	Type 6* weed seeds
	Insects Large – Live or Dead					Coloured Aleurone Layer*
	Insects Small – Live or Dead					Cereal Ergot
	Snails					Smut – Ball & Covered
	Sand					Stored Grain Insects and Pea Weevil - Live
	Earth					Objectionable Material
	Wild Oats / Wild Radish Pods					Pickling Compounds or Artificial Colouring
	Wheat, Cereal Rye, Triticale, Cultivated Oats, Rice (Foreign Grain)					Chemicals not Approved for Barley or in excess of the MRL
	Six row barley					Foreign Seed Pods Barley Not of the Current Season

*Note – Type 6 weed seeds and Coloured Aleurone Layer are to be counted per half litre or per the entire load, depending on the grade

5.18.2 Scope

This method is applicable for all deliveries of barley.

5.18.3 Apparatus

Combination of two screens – top 2.50mm top screen and 2.20mm bottom screen with the following specifications:

- 300mm diameter discs x 0.9mm stainless steel, perforated with 25.40mm x 2.50mm slots, hit and miss on ends with 4.77mm end bar and 2.0mm side bar.
- 300mm diameter discs x 0.9mm stainless steel, perforated with 25.40mm x 2.20mm slots, hit and miss on ends with 4.77mm end bar and 2.0mm side bar.
- 2.50mm slot width as assessed by an Engineers Pin Gauge is to be 2.50 mm \pm 0.01 mm. Pin Gauge, being 2.51mm and 2.49, needs to have a valid Regulation 13 certificate.
- 2.20mm slot width as assessed by an Engineers Pin Gauge is to be 2.20 mm \pm 0.01 mm. Pin Gauge, being 2.21mm and 2.19, needs to have a valid Regulation 13 certificate.
- Compliance testing shall be undertaken by randomly selecting 74 slots and measuring using the above Gauge. O to 25 slots is an acceptable failure rate. Refer to separate procedure.

Analytical balance accurate to at least 0.01g

Visual Recognition Standards with the following photographic standards being recognised by GTA:

- Visual Recognition Standards Guide for Grain Commodity Sampling and Assessment Issued August 2020, GTA
- Seed Impurities of Grain Identification Guide, 3rd Edition, GTA
- Insects of Stored Grain, A Pocket Reference, 2nd Edition, CSIRO

Mesh Screen (optional)

Ruler

5.18.4 Reagents

Not applicable.

5.18.5 Method

- Sample to be "as is".
- For contaminants with tolerances above zero, assessment is made on the entire half litre sample on grain above and below the 2.50 mm and 2.20mm screens after the Unmillable Material assessment (Screenings) has been conducted.
- For nil tolerance contaminants, the tolerance (rejection of the load) will apply if the contaminant is detected at any stage of the delivery or testing process, including in the truckload before sampling, in the probe sample, in the half litre sample or during discharge into the receival hopper after assessment.
- Following sieving, the grain remaining on the top of all screens and in the bottom pan should be examined under conditions of good lighting. There is no time restriction for this assessment. If contaminants are found, they shall be removed by hand and assessed in accordance with the tolerance prescribed in these Standards under 5.18.1.

- If any Stones are found above the 2.2mm and 2.5mm screen in the initial half litre sample, then a further four half litre samples should be taken. If the total weight of all Stones above the 2.2mm and 2.5mm screen found in the combined 2.5L sample is above 4.0g, the load is to be rejected.
- Seed contaminants are to be assessed using the appropriate visual assessment method and in accordance with the tolerance prescribed in these Standards under 5.18.1.
- Small Foreign Seeds (SFS) are assessed in the bottom tray (catchpan). These may need to be physically removed from all non-SFS material in the bottom tray. Alternatively, to assist in separating SFS from non-SFS material in the bottom tray, a mesh screen may be used. Place the sample over the mesh screen over a white tray and gently shake. SFS tend to remain on top of the mesh screen. Physical hand separation of SFS may still be required using this method.
- Seed Pods are to be assessed as a count per half litre where greater than 5mm in diameter. Where seed pods are not listed in the Standards and are 5mm or less in diameter, they are to be measured as part of Foreign Material. Any seed pods detected must not be opened. Pods refers to whole pods or part thereof.
- Where depicted, other contaminants should be assessed using the GTA Approved photographic standards. Where reference material is not available, other contaminants should be assessed by reference to the Definitions of those parameters.
- For assessment of pickling compounds, chemicals not approved for grain or Chemicals in Excess of the MRL, it is recommended that all deliveries are accompanied by a signed declaration referring to its chemical status. Where the receiving agent believes that the visual appearance and/or odour of grain suggests that it has been treated with a non-approved chemical, it is recommended the grain is not received until the representative "as received" sample has been tested by an approved independent laboratory and the presence or absence of non-approved chemicals ascertained.

• Report results as follows:

Count per half litre – nearest whole number Length in cm per half litre – nearest 0.1cm Percentage by wt per half litre – nearest 0.1% Percentage by count per half litre – nearest 1% Weight in grams per half litre – nearest 0.1g Weight in grams in 2.5 litres – nearest 0.1g

5.18.6 References

Visual Recognition Standards Guide for Grain Commodity Sampling and Assessment – Issued August 2020, GTA.

Seed Impurities of Grain Identification Guide, 3rd Edition, GTA

Insects of Stored Grain, A Pocket Reference, 2nd Edition, CSIRO

Ute Guide Series, GRDC

5.19 Varietal Declaration Procedure

5.19.1 Definitions

This is the recommended procedure for determining the variety of the load presented for delivery.

5.19.2 Scope

This procedure is applicable to all barley deliveries.

5.19.3 Apparatus

Not applicable.

5.19.4 Reagents

Not applicable.

5.19.5 Method

For the purposes of the Receival Standards and delivery of grain, classification is dependent on the segregations available at the point of delivery and the highest grade classification available for that variety as per the Varietal Master List.

- Driver declares the variety(s) in the load tendered for delivery. It is recommended that the grower sign a Declaration Form and provide this to the driver for provision to the Receival Agent. This Declaration Form should at a minimum contain the grower details and the variety(s) of the load.
- If the declared varietal composition or paddock where the grain was grown is different for each unit tendered for delivery, or more than one variety is commingled in each delivery unit, then a separate assessment of each unit must be conducted.
- Note that depending on the varietal declaration and the procedures of the Receival Agent, a sample of the load may be taken and sent to a laboratory for assessment of the variety within the sample. In this instance sample is to be "as is".
- Report the variety as per the following procedure using the applicable code as defined by the Receival Agent.

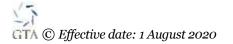
Load is Declared as One Variety Only

- Where the load is declared as being of the one variety only, review the applicable maximum grade classification of that variety as per the Varietal Master List.
- Based on the quality results, Grade the load and record the declared variety.

Load is Declared as Multiple Varieties of the Same Grade Classification Status

Malt (or Food) Varieties:

• Where the load is declared as being of more than the one variety, unless the Varietal Purity specifications of minimum 95% can be met, the load cannot be classified as a



Malt or Food grade. If the Varietal Purity specifications have been met for the Malt or Food Grade, it is recommended the Receival Agent implement some form of varietal purity testing.

• Based on the quality results, Grade the load and record the variety with the greatest percentage in the load (i.e., the variety that was nominated to meet the Varietal Purity specifications).

Barley1/Barley2 Varieties:

- Where the load is declared as being of more than the one such variety, the load can only be classified as a Barley1/Barley2 grade
- Based on the quality results, Grade the load and record the variety with the greatest percentage in the load

Load is Declared as Multiple Varieties of Different Grade Classification Status

- Where the load is declared as containing one or more of a Malt, Food and/or a Barley1/Barley2 variety, the load can only be classified as a Malt or Food grade if the varietal purity minimum of 95% is met.
- Based on the quality results, Grade the load and record the variety with the greatest percentage in the load.
- 5.19.6 References

Varietal Master List

Declaration Form, if applicable

5.20 Screen Slot Size Compliance Procedure

5.20.1 Definitions

This is the recommended procedure for determining whether the screen slot size complies with the Standard and relevant legislation.

5.20.2 Scope

This procedure is applicable to all barley deliveries and screens used for assessment purposes.

5.20.3 Apparatus

Engineers Pin Gauge, 2.19mm and 2.21mm, with a valid Regulation 13 certificate

Engineers Pin Gauge, 2.49mm and 2.51mm, with a valid Regulation 13 certificate

Checking template (if available)

Calibration Sticker

5.20.4 Reagents

Not applicable.

- 5.20.5 Method
 - Compliance testing shall be undertaken by randomly selecting 74 slots and measuring using the above Gauges.
 - Place screen or disc with the smooth surface up so that it sits horizontally.
 - Examine the screen for any damage to the slots. If there is any damage affecting the accuracy of the slots or the screen immediately reject the screen.
 - Ensure the screen is labelled with the correct slot/hole size, the commodity that is normally tested on the screen (barley) and the screen identification number.
 - For screen accuracy, place relevant checking template (testing 74 slots) centred as much as possible (use the handle as a guide) on top of screen and rotate so that all the holes line up. For discs place the disc on top of relevant checking template, rotate disc until all the holes line up then clamp with bulldog clips.
 - Select the appropriate GO/NO GO GAUGE for the screen/disk to be tested i.e., for barley, the barley gauges are 2.19 2.21 (2.20mm) and 2.49 2.51 (2.50mm).
 - Hold the GO/NO GO GAUGE in the middle.
 - Place an end of the GO/NO GO GAUGE on the middle of a slot which lines up with a slot on the template so that is perpendicular to the slot.
 - Release the GO/NO GO GAUGE. Gauges are not to be pushed through slots.

- If the GREEN (GO) end does not go through then the slot fails. Record this event and move on to the next slot.
- If the GREEN (GO) end does go through then the slot size is greater than the nominated size of the GREEN end. Proceed to test the slot with the RED (NO GO) end as follows:
 - If the RED (NO GO) end does not go through then the slot size is less than the nominated size of the RED end and greater than the nominated size of the Green End, hence the slot is within the accepted range and passes.
 - If the RED (NO GO) end does go through then the slot fails. Record this event and move on to the next slot.
- Proceed to test all 74 slots, recording each failure.
- Repeat the above process for both screens i.e., the 2.50mm and 2.20mm screen.
- 0 to 25 slots is an acceptable failure rate.
- If the screen meets the tolerances:
 - Record results on the equipment record
 - Affix the relevant calibration sticker to the side of the sieve (not the catch pan)

5.20.6 References

Not applicable.

SECTION 6 REFERENCE MATERIALS

At the time of publishing this Manual, the following photographic Reference Material referred to in this Manual is considered by GTA to be suitable as an aid to classification of barley.

Industry should be aware that all such material is controlled by the author of that material and appropriate copies of that material can be obtained from the author.

The method of printing, copying, storing, using or otherwise obtaining such Reference Material may impact on the appearance of its content. This may impact on the classification of barley. Industry should note the method of publication of the material by the author and other relevant information such as version number to ensure they have the appropriate version.

Name of Material	Material Type	Author	Version Number	Applicable Dates		
Defective Grains						
Visual Recognition Standards	Hardcopy booklet	GTA	n/a	Issued August		
Guide for Grain Commodity				2020		
Sampling and Assessment						
Contaminants						
Visual Recognition Standards	Hardcopy booklet	GTA	n/a	Issued August		
Guide for Grain Commodity				2020		
Sampling and Assessment						
Grain Quality Winter Grain	Hardcopy booklet	GRDC	n/a	n/a		
Crops: The Ute Guide						
Weeds: The Ute Guide	Hardcopy booklet	GRDC	Various	n/a		
			editions			
Insects of Stored Grain, A Pocket	Hardcopy booklet	CSIRO	2 nd Edition	2007		
Reference	_ •					
Seed Impurities of Grain	Hardcopy booklet	GTA	3 rd Edition	n/a		
Identification Guide						